DICOM

Conformance Statement

Allura Xper FD10 Release 3 Allura Xper FD10/10 Release 2











Issued by:

Philips Medical Systems Nederland B.V. Digital Imaging Systems-CardioVascular

Building HOF-127 P.O. Box 10.000 5680 DA Best The Netherlands

email: mailto:dicom@philips.com
Internet: http://www.medical.philips.com/

Document Number: XDY040-060693 Date: 24 November 2006

1. DICOM CONFORMANCE STATEMENT OVERVIEW

Allura Xper is an image acquisition modality. It provides the following DICOM data exchange features: (see Figure 1):

- Query the Department System Scheduler for a Modality Worklist (MWL)
- Update the Performed Procedure Step Manager with information about Performed Procedure Steps (MPPS)
- Transfer of DICOM Images to the Image Archive or Image Displays
- Transfer of requests for storage commitment to the Image Archive (for the safekeeping of the previously transmitted images) and handling the storage commitment notifications received from the Image Archive
- Query/Retrieve the Image Archive or Image Displays for a list of entries representing Series of DICOM Images
- Store DICOM Images sent from the Image Archive or Image Displays
- Print Images on DICOM Printers

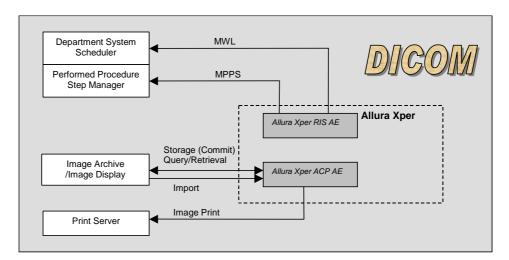


Figure 1 Data Flow of Allura Xper in a DICOM network

Table 1 presents an overview of all supported by Allura Xper networking DICOM Service (SOP) Classes with roles (User/Provider), organized in four categories:

- Transfer
- Query/Retrieve
- Workflow Management
- Print Management

Table 1: Network Services

| SOP Class | | | Provider of Service |
|----------------------------------|------------------------------|------------------|---------------------|
| Name | UID | Service (SCU) | (SCP) |
| | Transfer | | _ |
| Secondary Capture Image Storage | 1.2.840.10008.5.1.4.1.1.7 | Yes | Yes |
| X-Ray Angiographic Image Storage | 1.2.840.10008.5.1.4.1.1.12.1 | Yes | Yes |

| SOP Class | | | Provider of Service | | |
|---|-----------------------------|------------------|---------------------|--|--|
| Name | UID | Service (SCU) | (SCP) | | |
| | Query/Retrieve | | | | |
| Patient Root Query/Retrieve Information Model – FIND | 1.2.840.10008.5.1.4.1.2.1.1 | Yes | No | | |
| Patient Root Query/Retrieve Information Model – MOVE | 1.2.840.10008.5.1.4.1.2.1.2 | Yes | No | | |
| Study Root Query/Retrieve Information Model – FIND | 1.2.840.10008.5.1.4.1.2.2.1 | Yes | No | | |
| Study Root Query/Retrieve Information Model – MOVE | 1.2.840.10008.5.1.4.1.2.2.2 | Yes | No | | |
| Worl | Workflow Management | | | | |
| Storage Commitment Push Model | 1.2.840.10008.1.20.1 | Yes | No | | |
| Modality Performed Procedure Step | 1.2.840.10008.3.1.2.3.3 | Yes | No | | |
| Modality Worklist Information Model – FIND | 1.2.840.10008.5.1.4.31 | Yes | No | | |
| Pr | Print Management | | | | |
| Basic Grayscale Print Management (Meta) | 1.2.840.10008.5.1.1.9 | Yes | No | | |
| >Basic Film Session | 1.2.840.10008.5.1.1.1 | Yes | No | | |
| >Basic Film Box | 1.2.840.10008.5.1.1.2 | Yes | No | | |
| >Basic Grayscale Image Box | 1.2.840.10008.5.1.1.4 | Yes | No | | |
| > Printer SOP Class | 1.2.840.10008.5.1.1.16 | Yes | No | | |

2. TABLE OF CONTENTS

| | DICOM CONFORMANCE STATEMENT OVERVIEW | _ |
|-------|--|----|
| 2. | TABLE OF CONTENTS | |
| 3. | INTRODUCTION | |
| 3.1. | Revision History | |
| 3.2. | Audience | 7 |
| 3.3. | Remarks | 7 |
| 3.4. | Definitions, Terms and Abbreviations | 8 |
| 3.5. | References | 10 |
| 4. | NETWORKING | 11 |
| 4.1. | Implementation model | |
| 4.1.1 | | |
| 4.1.2 | | |
| 4.1.2 | | |
| 4.1.2 | | |
| 4.1.3 | | |
| 4.2. | AE Specifications | |
| 4.2.1 | | |
| 4.2.1 | | |
| 4.2.1 | | |
| 4.2.1 | | |
| 4.2.1 | | |
| 4.2.2 | · | |
| 4.2.2 | | |
| 4.2.2 | | |
| 4.2.2 | | |
| 4.2.2 | , | |
| | · · · · · · · · · · · · · · · · · · · | |
| 4.3. | Network Interfaces | |
| 4.3.1 | , | |
| 4.3.2 | | |
| 4.3.2 | | |
| 4.3.2 | | |
| 4.3.2 | | |
| 4.4. | Configuration | |
| 4.4.1 | 11 0 | |
| 4.4.1 | | |
| 4.4.1 | 11 0 | |
| 4.4.2 | | |
| | MEDIA INTERCHANGE | |
| - | SUPPORT OF CHARACTER SETS | _ |
| | SECURITY | |
| 7.1. | Association Level Security | |
| 7.2. | Application Level Security | 65 |
| 7.2.1 | · | |
| 7.2.2 | | 67 |
| 7.2.3 | · · · · · · · · · · · · · · · · · · · | |
| 8. | ANNEXES | |
| 8.1. | IOD Contents | |
| 8.1.1 | | |
| 8.1.1 | | 69 |
| 8.1.1 | | |
| 8.1.2 | O Company of the comp | |
| 8.1.3 | | |
| 8.1.4 | Coerced/Modified fields | 84 |
| | | |

| 8.2. | Data Dictionary of Private Attributes | . 84 |
|------|--|------|
| 8.3. | Coded Terminology and Templates | . 84 |
| | Grayscale Image consistency | |
| | Standard Extended/Specialized/Private SOPs | |
| | Private Transfer Syntaxes | |

3. Introduction

3.1. Revision History

The revision history provides dates and differences of the different releases.

Table 2: Revision History

| Document Version | Date of Issue | Author | Description |
|---------------------|---------------|-------------|---|
| 00 | 26 June 2006 | PMS DIS-C/V | Update for the new version of the Allura Xper system: - Private Exposure/Radiation information - Extensions to MPPS in relation to the unscheduled case - Extensions to the MPPS sequence diagram in relation to the Append Use Case - Study Description (XPER00026240) - Adding Table module |
| 01 | 04 Sept 2006 | PMS DIS-C/V | XPER00055731 Update DICOM Conf Statement with Ris action code/configuration specification |
| 02 | 29 Nov 2006 | PMS DIS-C/V | XPER00061059 In System-SDS- MappinRulesPimPiimDicom unclear situation for stored fluoruns |

3.2. Audience

This Conformance Statement is intended for:

- (potential) customers
- system integrators of medical equipment
- marketing staff interested in system functionality
- software designers implementing DICOM interfaces

It is assumed that the reader is familiar with the DICOM standard.

3.3. Remarks

The DICOM Conformance Statement is contained in chapter 4 through 8 and follows the contents and structuring requirements of [DICOM] PS 3.2.

This DICOM Conformance Statement by itself does not guarantee successful interoperability of Philips equipment with non-Philips equipment. The user (or user's agent) should be aware of the following issues:

Interoperability

Interoperability refers to the ability of application functions, distributed over two or more systems, to work successfully together. The integration of medical devices into an IT environment may require application functions that are not specified within the scope of DICOM. Consequently, using only the information provided by this Conformance Statement does not guarantee interoperability of Philips equipment with non-Philips equipment. It is the user's responsibility to analyze thoroughly the application requirements and to

specify a solution that integrates Philips equipment with non-Philips equipment.

Validation

Philips equipment has been carefully tested to assure that the actual implementation of the DICOM interface corresponds with this Conformance Statement. Where Philips equipment is linked to non-Philips equipment, the first step is to compare the relevant Conformance Statements. If the Conformance Statements indicate that successful information exchange should be possible, additional validation tests will be necessary to ensure the functionality, performance, accuracy and stability of image and image related data. It is the responsibility of the user (or user's agent) to specify the appropriate test suite and to carry out the additional validation tests.

New versions of the DICOM Standard

The DICOM Standard will evolve in future to meet the user's growing requirements and to incorporate new features and technologies. Philips is actively involved in this evolution and plans to adapt its equipment to future versions of the DICOM Standard. In order to do so, Philips reserves the right to make changes to its products or to discontinue its delivery.

The user should ensure that any non-Philips provider linking to Philips equipment also adapts to future versions of the DICOM Standard. If not, the incorporation of DICOM enhancements into Philips equipment may lead to loss of connectivity (in case of networking) and incompatibility (in case of media).

3.4. Definitions, Terms and Abbreviations

DICOM definitions, terms and abbreviations are used throughout this Conformance Statement. For a description of these, see [DICOM] PS 3.3 and PS 3.4.

The word Philips in this document refers to Philips Medical Systems.

The following acronyms are used in this document.

ACN Application Context Name

ACP Archiving/Connectivity and Print

AE Application Entity
AP Application Profile

BSD Berkeley Software Distribution
BWLM Basic Worklist Management
CRL Certificate Revocation List

DICOM Digital Imaging and Communications in Medicine

DIMSE DICOM Message Service Element

CN Common Name

EBE DICOM Explicit VR Big Endian
ELE DICOM Explicit VR Little Endian

EPX Examination, Patient type and Xray operator dependent system

Operation. When an examination is selected for acquisition this

means

that the patient, subject of the examination, is to be examined. At this

point the system has to be preset to perform the indicated

examination.

This is what the EPX concept (commercial name "Xper") stands for.

IHE Integrating the Healthcare Enterprise

ISO International Organization for Standardization

JPEG Joint Photographic Experts Group
ILE DICOM Implicit VR Little Endian
IOD Information Object Definition

LDAP Lightweight Directory Access Protocol

MWL Modality Worklist Management
MPPS Modality Performed Procedure Step

NEMA National Electrical Manufacturers Association

NTP Network Time Protocol

N.A. Not ApplicablePDU Protocol Data Unit

PHI Protected Health Information
RIS Radiology Information System

RWA Real-World Activity
SC Secondary Capture
SCP Service Class Provider
SCU Service Class User
SOP Service Object Pair

TCP/IP Transmission Control Protocol/Internet Protocol

TLS Transport Layer Security

UID Unique Identifier
XA X-Ray Angiographic
xxx Any status code

* Any

The following terms are used in this document.

Audit Record Repository

A system unit that receives and collects audit records from multiple systems [IHE].

Image Archive

A system that provides long term storage of images, presentation states, Key Image Notes and Evidence Documents [IHE].

Image Display

A system that offers browsing of patients' studies. In addition, it may support the retrieval and display of selected sets of images, presentation states, Key Image Notes, and Evidence Documents [IHE].

Department System Scheduler

A department-based information system that provides functions related to the management of orders received from external systems or through the department system's user interface. Upon a defined workflow action, makes procedures available for charge posting. The actor defines the action/event that actually causes charges to post [IHE].

Performed Procedure Step Manager

A system that re-distribute the Modality Performed Procedure Step Information from

the Acquisition Modality or image Creator to the Department System Scheduler/Order Filler and Image Manager [IHE].

Print Server

A system that accepts and processes DICOM print requests as a DICOM Print SCP and performs image rendering on hardcopy media. The system must support pixel rendering according to the DICOM Grayscale Standard Display Function [IHE].

Protected Health Information

Protected Health Information is considered as information records, and not the flow of information between the systems [IHE].

Time Server

A system unit that knows, maintains and distributes the correct time in the enterprise [IHE].

3.5. References

[DICOM] Digital Imaging and Communications in Medicine (DICOM), Part 1 – 18

(NEMA PS 3.1-XXXX - PS 3.18- XXXX),

National Electrical Manufacturers Association (NEMA) Publication Sales 1300 N. 17th Street, Suite 1847 Rosslyn, Virginia. 22209, United States of America

[IHE] Integrating the Healthcare Enterprise

(IHE) Cardiology Technical Framework Year 2004-2005:

Radiological Society of North America (RSNA), Inc.

820 Jorie Boulevard, Oak Brook, IL, United States of America

[NTP] RFC 1305: Network Time Protocol Version 3.

[SYSLOG] RFC 3164:The BSD Syslog Protocol.

[TLS] RFC 2246:Transport Layer Security protocol (TLS) v1.0.

4. NETWORKING

This section contains the networking related services.

4.1. Implementation model

The implementation model consists of three sections:

- the application data flow diagram, specifying the relationship between the Allura Xper Application Entities and the "external world" or Real-World Activities
- a functional description of each Application Entity
- sequencing constraints among the Application Entities

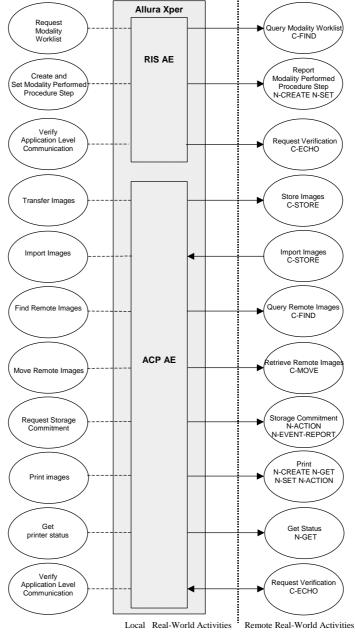
4.1.1. Application Data Flow

Allura Xper has two Application Entities in its implementation, namely RIS Application Entity (RIS AE) and ACP AE Application Entity (ACP AE). Figure 2 shows the Networking application data flow as a functional overview of these application entities. On the left-hand side, the local Real-World Activities are presented, whereas on the right-hand side, the remote Real-World Activities are presented.

As depicted in Figure 2, the RIS AE and ACP AE incorporate the following functionality:

- After RWA Request Modality Worklist, the RIS AE as SCU uses the remote Modality Worklist Information Model SCP functionality to query for Modality Worklist.
- After RWA Create and Set Modality Performed Procedure Step, the RIS AE as SCU uses the remote Modality Performed Procedure Step SOP Class functionality to Report Modality Performed Procedure Step.
- After RWA Verify Application Level Communication (in the service mode), the RIS AE as SCU uses the remote Request Verification SCP functionality to verify communication.
- After RWA Transfer Images, the ACP AE as SCU uses the remote SCP Storage Service Class functionality to store local images in a remote database.
- After RWA Import Images, the ACP AE as SCP provides standard Storage Service Class functionality to the requesting SCU.
- After RWA Find Remote Images, the ACP AE as SCU uses the remote SCP Query/Retrieve Service Class functionality to query for remote Series of Images.
- After RWA Move Remote Images, the ACP AE as SCU uses the remote SCP Query/Retrieve Service Class functionality to import remote Series of Images.
- After RWA Request Storage Commitment, the ACP AE as SCU uses the remote SCP Storage Commitment Service Class functionality to commit remote images.
- After RWA Print Images, the ACP AE as SCU uses the remote Print
 Management Service Class to request the remote printer status and to print
 local images on that printer.

- After RWA Get Printer Status (in the service mode), the ACP AE as SCU uses the remote Print Management Service Class to request the remote printer status.
- After RWA Verify Application Level Communication, the ACP AE as SCU uses the remote Request Verification SCP functionality to verify communication.
- After RWA Request Verification (in the service mode), the ACP AE as SCP provides standard Verification Service Class functionality to the requesting SCU.



DICOM Standard Interface

As documented in the PS 3.4, the arrows in the diagram have the following meanings:

- An arrow pointing to the right indicates the local application entity initiates an association.
 An arrow pointing to the left indicates the local application entity accepts an association.

4.1.2. Functional Definition of AE's

This section describes in general terms the functions performed by RIS AE and ACP AE.

4.1.2.1. Functional Definition of RIS AE

4.1.2.1.1. Basic Worklist Management Service Class

The RIS AE can perform (only to the pre-configured Department System Scheduler) the Basic Worklist Management service as SCU (RWA Request Modality Worklist), triggered by the operator. The RIS AE shall request an association. When the association is accepted, the RIS AE shall send the Worklist request, receive the Worklist responses, and request for releasing the association.

4.1.2.1.2. Study Management Service Class

The RIS AE can perform (only to the pre-configured Performed Procedure Step Manager) the Study Management service as SCU (RWA Create and Set Modality Performed Procedure Step), triggered by the selection of an examination for acquisition or closing or deletion of an examination. The RIS AE shall request an association. When the association is accepted, the RIS AE shall send the create and set requests, receive the responses, and request for releasing the association.

4.1.2.1.3. Verification Service Class

The RIS AE can perform (only to pre-configured systems) the Verification service as SCU (triggered by the operator in the service mode). The RIS AE shall request an association. When the association is accepted, the RIS AE shall send the Verification request, receive the Verification response, and request for releasing the association.

4.1.2.2. Functional Definition of ACP AE

4.1.2.2.1. Storage Service Class

The ACP AE accepts (only from pre-configured systems) associations from systems that wish to store images using the C-STORE command (RWA Import Images). A remote SCU shall request an association with the ACP AE for Storage SOP class. After accepting the association, the ACP AE shall receive and respond to the Storage requests, and release the association when requested.

The ACP AE can perform (only to pre-configured systems) the Storage service as SCU (RWA Transfer Images), triggered by the operator or by an event in the system, e.g. closing of an examination, acquisition of images). The ACP AE shall request an association with the selected remote SCP for all applicable Storage SOP classes. When the association is accepted, the ACP AE shall send the Storage requests (including data from local database), receive the Storage responses and act accordingly, and finally request for releasing the association.

4.1.2.2.2. Query/Retrieve Service Class

The ACP AE can perform (only to pre-configured systems) the Query/Retrieve service as SCU (RWA Find Remote Images and Move Remote Images), triggered by the operator. The ACP AE shall request an association with the selected remote SCP for the applicable Query/Retrieve SOP class. When the association is accepted, the ACP AE shall send the Query/Retrieve requests, receive the Query/Retrieve responses and act accordingly, and finally request for releasing the association.

The ACP AE fully supports the Cancel functionality.

Limitations: For Import jobs only C-MOVE-RQ's are done for Series with Images (not for Series with Grayscale Softcopy Presentation States objects). As a result, Softcopy Presentation States object created on the remote side are not imported.

4.1.2.2.3. Storage Commitment Service Class

The ACP AE can perform (only to the Image Archive) the Storage Commitment service as SCU (RWA Request Storage Commitment), triggered by the closing of an examination event in the Allura Xper. The ACP AE shall request an association with the Image Archive SCP for the Storage Commitment Push Model SOP class. When the association is accepted, the ACP AE shall send the Storage Commitment request, receive the Storage Commitment request responses and act accordingly. The ACP AE shall wait for a synchronous report for a specified amount of time and after that, it shall request for releasing the association. As a result, the Storage Commit SCP must then request a new association to confirm the storage commit asynchronously. After accepting that association, the ACP AE shall receive the Storage Commitment reports, and release the association when requested.

4.1.2.2.4. Print Management Service Class

The ACP AE can perform the Print service as SCU (RWA Print Images), triggered by the operator. For each printed sheet, the ACP AE shall request an association with the selected remote SCP (i.e., a Print Server) for all applicable SOP classes of the applicable Print Management Meta SOP class. When the association is accepted, the ACP AE shall send the Print requests including data from local database (the N-GET-RQ message to get the printer status, the N-CREATE-RQ message to create the FilmSession and the FilmBox, the N-SET-RQ message to set the Image Box on the printer, finally, the N-ACTION-RQ message to give printer the command to print), receive the Print responses and act accordingly, and finally request for releasing the association.

The ACP AE can perform the Print service as SCU (RWA Get Printer Status), triggered by the operator in the service mode. The ACP AE shall request an association with the selected remote SCP (Print Server) for the Printer SOP class. When the association is accepted, the ACP AE shall send the N-Get request, receive the responses from the Print Server and act accordingly, and finally request for releasing the association.

4.1.2.2.5. Verification Service Class

The ACP AE accepts (only from pre-configured systems) associations from systems that wish to verify application level communication using the C-ECHO command (RWA Request Verification). A remote SCU shall request an association with the ACP AE for Verification SOP class. After accepting the association, the ACP AE shall receive and respond to the Verification request, and release the association when requested.

The ACP AE can perform (only to pre-configured systems) the Verification service as SCU (triggered by the operator in the service mode). The ACP AE shall request an association. When the association is accepted, the ACP AE shall send the Verification request, receive the Verification response, and request for releasing the association.

4.1.3. Sequencing of Real World Activities

The following sequence of Real World activities are supported by the Allura Xper:

The clinical user queries the Department System Scheduler for a (specific)
 Worklist representing the list of Scheduled Procedure Steps (with

- demographic information). Based on that query entered at the Allura Xper, it sends the BWLM C-FIND-RQ message with the query criteria.
- The clinical user starts the examination. As a result, the Allura Xper notifies
 the Performed Procedure Step Manager of the start of a new Procedure Step,
 i.e. it sends the MPPS N-CREATE-RQ message with the "IN PROCESS"
 status of the examination.
- The clinical user acquires images with a certain procedure. As a result, if background image transfer is configured, the Allura Xper sends automatically the acquired images to the Image Archive and\or the Image Display, i.e., it sends the C-STORE-RQ messages containing the image information.
- The clinical user completes the examination. As a result, if auto-transfer is configured, the Allura Xper sends images to the Image Archive and/or Image Display (background image transfer), i.e., it sends the C-STORE-RQ messages containing the image information.
- When all images, which were to be automatically transferred to the Image
 Archive, have been transferred and if Image Archive supports storage-commit,
 the Allura Xper asks the Image Archive to take responsibility for the images
 that it has stored that originate from the examination, i.e., it sends the N ACTION-RQ message containing the request for storage commit.
- The Allura Xper notifies the Performed Procedure Step Manager of the completion of a Procedure Step, i.e., it sends the N-SET-RQ message with the "COMPLETED" status of the examination.

Additionally to the basic flow of activities, the clinical user may also perform the following steps:

- The clinical user manually transfers images to the Image Archive and/or Image Display. As a result, the Allura Xper sends the C-STORE-RQ messages containing the image information.
- The clinical user manually prints selected images. As a result, the Allura Xper sends the N-GET-RQ message to get the printer status, the N-CREATE-RQ message to create the FilmSession and the FilmBox, the N-SET-RQ message to set the Image Box on the printer. Finally, it sends the N-ACTION-RQ message to give printer the command to print.
- The clinical user queries the Image Archive or Image Display for Series entities. As a result, the Allura Xper sends a number of C-FIND-RQ messages containing the query criteria. The results received from the Image Archive or Image Display (i.e., Series entities) are presented to the clinical user as a list of entries, where each entry represents a set of Series entities with the same Study Instance UID (0020,000D), Protocol Name (0018,1030), and Performing Physician's Name (0008,1050).
- The clinical user asks for the retrieval of one entry from the Image Archive or Image Display. As a result, the Allura Xper sends the C-MOVE-RQ messages containing the identification of the Series of images to be imported.
- The clinical user may delete an examination. As a result, if it is a Worklist examination, an association is established for transmitting an N-SET request with the "DISCONTINUED" status.

Figure 3 presents normal scheduled workflow. Other workflow situations (e.g., unscheduled procedure steps) will have other sequencing constraints. For example, printing could equally take place after the acquired images have been stored or after the examination have been closed or could be omitted completely. Query for images could take place before images have been acquired or could be omitted completely.

Select Examination for Acquisition

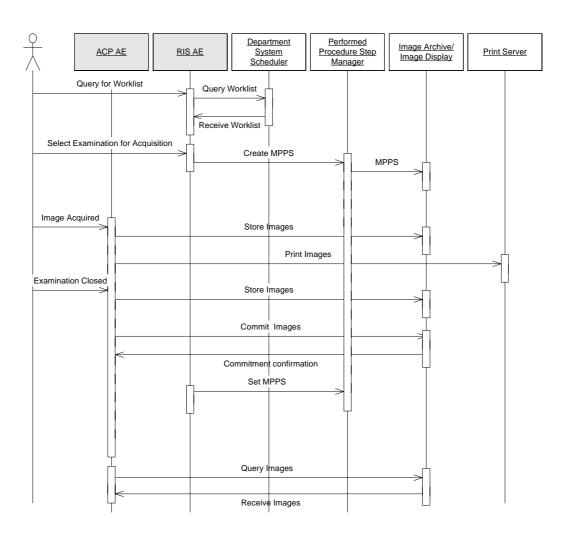


Figure 3 Allura Xper Sequencing constraints

4.2. AE Specifications

The next section contains entity specifications for each application entity.

4.2.1. RIS AE

Every detail of the RIS AE shall be completely specified under this section.

4.2.1.1. SOP Classes

The RIS AE provides Standard Conformance to the SOP Classes presented in Table 3.

Table 3: SOP Classes for RIS AE

| SOP Class Name | SOP Class UID | scu | SCP |
|--|-------------------------|-----|-----|
| Modality Worklist Information Model – FIND | 1.2.840.10008.5.1.4.31 | Yes | No |
| Modality Performed Procedure Step | 1.2.840.10008.3.1.2.3.3 | Yes | No |
| Verification | 1.2.840.10008.1.1 | Yes | No |

Note: Any SOP specific behavior is documented later in the conformance statement in the applicable SOP specific conformance section.

4.2.1.2. Association Policies

This section contains a description of the general association establishment and acceptance policies of the RIS AE.

4.2.1.2.1. General

The RIS AE always proposes the DICOM Application Context Name (ACN) presented in Table 4. The maximum PDU length for receiving data can be configured. The minimum PDU size is 4 Kbytes (4kB) and the maximum PDU length is 2¹⁵ Bytes. The PDU length for sending data is unrestricted.

Table 4: DICOM Application Context

| Application Context Name 1.2.840.10008.3.1.1.1 | Application Context Name | 1.2.840.10008.3.1.1.1 |
|--|--------------------------|-----------------------|
|--|--------------------------|-----------------------|

4.2.1.2.2. Number of Associations

The RIS AE supports a maximum of two simultaneous associations as SCU. The associations can be either for the execution of Modality Worklist query, or for the execution of Modality Performed Procedure Step (MPPS), or for the execution of Verification of Application Level Communication.

The RIS AE does not handle incoming associations.

Table 5: Number of Associations as an Association Initiator for RIS AE

Table 6: Number of Associations as an Association Acceptor for RIS AE

| Maximum number of simultaneous associations | N.A. |
|---|------|
| | |

4.2.1.2.3. Asynchronous Nature

The RIS AE does not support asynchronous operations and will not perform asynchronous window negotiation.

Table 7: Asynchronous Nature as an Association Initiator for RIS AE

| Maximum number of outstanding asynchronous transactions | N.A. |
|---|------|
| | |

4.2.1.2.4. Implementation Identifying Information

The value supplied for Implementation Class UID is presented in Table 8.

Table 8: DICOM Implementation Class and Version for RIS AE

| Implementation Class UID | 1.3.46.670589.7.28.5.0.0 |
|-----------------------------|--------------------------|
| Implementation Version Name | AlluraXper50RIS |

4.2.1.3. Association Initiation Policy

The RIS AE initiates associations as a result of the following events:

- The operator queries for the Worklist (see Section 4.2.1.3.1)
- The operator selects a Worklist-based examination for acquisition (see Section 4.2.1.3.2)
- The operator cancels, removes or closes an examination (see Section 4.2.1.3.2)
- In the service mode, the operator verifies application level communication (see Section 4.2.1.3.3).

4.2.1.3.1. Request Modality Worklist

4.2.1.3.1.1. Description and Sequencing of Activities

For each Broad or Specific Worklist request, the RIS AE opens an association towards the Basic Worklist Management SCP and sends a C-FIND request. After retrieval of all responses containing matching Worklist items, the association is closed (see Figure 4). All returned Worklist items are displayed to the operator who can select an item from the Worklist and perform an examination.

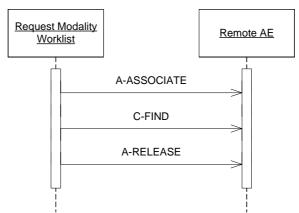


Figure 4 Sequencing of RWA Request Modality Worklist

The clinical user may cancel the query to the Department System Scheduler. As a result, the Allura Xper sends a C-FIND Cancel Request to the Department System Scheduler.

4.2.1.3.1.2. Proposed Presentation Contexts

Each time an association is initiated, the RIS AE proposes one presentation contexts to be used on that association. The presentation context proposed by the RIS AE for Reguest Modality Worklist is defined in Table 9.

Table 9: Proposed Presentation Contexts for RIS AE Request Modality Worklist

| Presentation Context Table | | | | | |
|---|------------------------|-------------------|---|------|-------------|
| Abs | stract Syntax | Tra | nsfer Syntax | Polo | Extended |
| Name | UID | Name List | UID List | Role | Negotiation |
| Modality Worklist Information Model – FIND | 1.2.840.10008.5.1.4.31 | ILE ELE EBE | 1.2.840.10008.1.2 1.2.840.10008.1.2.1 1.2.840.10008.1.2.2 | SCU | None |

The implementation chooses ELE transfer syntax in case multiple transfer syntaxes are accepted in the association acceptance.

4.2.1.3.1.3. SOP Specific Conformance for SOP Classes

Two kinds of queries can be done with the RIS AE: a broad query and a specific query.

A broad query for the Worklist is initiated by the operator without filling in any search criteria (the search criteria are based on system configuration). The Matching Keys are presented in Table 10.

The operator initiates a specific Worklist request after filling in search criteria in the Graphical User Interface. At least one key should be specified. No verification of query results in relation to the original query criteria is done. The Matching Keys are presented in Table 11.

A received Worklist entry is validated. The entry will be discarded, and an error will be reported when a type-one or type-two attribute is missing, or when the translation of a type-one attribute fails (this includes individual attributes within a sub-sequence).

Attributes related to Worklist Management (C-FIND) can be enabled/disabled by configuration. When the attribute (xxxx, yyyy) is disabled in the configuration, the following holds:

- If the attribute (xxxx, yyyy) is a DICOM return type 3 or a conditional attribute, it will not be in WLM query (C-FIND-RQ) sent out by the X-Ray Modality. In addition, the attribute (xxxx, yyyy) will be ignored when it will still be returned in the C-FIND-RSP.
- If the attribute (xxxx, yyyy) is not a DICOM return type 3 attribute and not a conditional attribute it will be sent out in the WLM query (C-FIND-RQ) by the X-Ray Modality, however the return value for this attribute in the C-FIND-RSP is ignored. When for the attribute DICOM Matching is required, the X-Ray Modality will still validate the return value. If the return value is DICOM incorrect, the C-FIND-RSP is still rejected and an error is logged.

Table 10 Matching Table MWL Information Model – Broad Query

| Attribute Name | Tag | Matching Key |
|-------------------------------------|-------------|--------------------------------------|
| Scheduled Station AE Title | (0040,0001) | Single value matching |
| Scheduled Procedure Step Start Date | (0040,0002) | Universal matching or range matching |
| Scheduled Procedure Step Start Time | (0040,0003) | Universal matching or range matching |
| Modality | (0008,0060) | Fixed value matching (always "XA") |

Table 11 Matching Table MWL Information Model – Specific Query

| Attribute Name | Tag | Matching Key |
|----------------------------|-------------|---|
| Scheduled Station AF Title | (0040 0001) | Universal matching or single value matching |

| Attribute Name | Tag | Matching Key |
|-------------------------------------|-------------|---|
| Scheduled Procedure Step Start Date | (0040,0002) | Universal matching or range matching |
| Modality | (0008,0060) | Universal matching or single value matching |
| Patient's Name | (0010,0010) | Universal matching or single value matching or wild card matching |
| Patient ID | (0010,0020) | Universal matching or single value matching |
| Accession Number | (0008,0050) | Universal matching or single value matching |
| Requested Procedure ID | (0040,1001) | Universal matching or single value matching |

Worklist request identifier of the RIS AE queries is presented in Table 12 up till Table 20.

Table 12: Worklist request identifier: Patient Identification Module

| Attribute Name | Tag | VR | Note |
|-------------------|-----------|----|------|
| Patient's Name | 0010,0010 | PN | |
| Patient ID | 0010,0020 | LO | |
| Other Patient IDs | 0010,1000 | LO | |

Table 13: Worklist request identifier: Patient Demographic Module

| Attribute Name | Tag | VR | Note |
|---|-----------|----|---------------------------|
| Patient's Birth Date | 0010,0030 | DA | |
| Patient's Birth Time | 0010,0032 | TM | |
| Patient's Sex | 0010,0040 | CS | Applied Value(s): F, M, O |
| Patient's Size ¹ | 0010,1020 | DS | |
| Patient's Weight | 0010,1030 | DS | |
| Ethnic Group | 0010,2160 | SH | |
| Patient Comments | 0010,4000 | LT | |
| Patient Data Confidentiality Constraint Description | 0040,3001 | LO | |

Table 14: Worklist request identifier: Patient Medical Module

| Attribute Name | Tag | VR | Note |
|----------------------------|-----------|----|--|
| Medical Alerts | 0010,2000 | LO | |
| Contrast Allergies | 0010,2110 | LO | |
| Additional Patient History | 0010,21B0 | LT | |
| Pregnancy Status | 0010,21C0 | US | Applied Value(s): 0001, 0002, 0003, 0004 |
| Patient State | 0038,0500 | LO | |

Table 15: Worklist request identifier: Visit Relationship Module

| Attribute Name | Tag | VR | Note |
|------------------------------|-----------|----|------|
| Referenced Patient Sequence | 0008,1120 | SQ | |
| >Referenced SOP Class UID | 0008,1150 | UI | |
| >Referenced SOP Instance UID | 0008,1155 | UI | |

© Koninklijke Philips Electronics N.V. 2006 Allura Xper FD20

¹ When received from the RIS, values for Patient's Size and Patient Weight can be modified. All other attributes received from the RIS cannot be modified.

Table 16: Worklist request identifier: Visit Status Module

| Attribute Name | Tag | VR | Note |
|--------------------------|-----------|----|------|
| Current Patient Location | 0038,0300 | LO | |

Table 17: Worklist request identifier: Scheduled Procedure Step Module

| Attribute Name | Tag | VR | Note |
|--|-----------|----|------|
| Scheduled Procedure Step Sequence | 0040,0100 | SQ | |
| >Modality | 0008,0060 | CS | |
| >Requested Contrast Agent | 0032,1070 | LO | |
| >Scheduled Station AE Title | 0040,0001 | ΑE | |
| >Scheduled Procedure Step Start Date | 0040,0002 | DA | |
| >Scheduled Procedure Step Start Time | 0040,0003 | TM | |
| >Scheduled Performing Physician's Name | 0040,0006 | PN | |
| >Scheduled Procedure Step Description | 0040,0007 | LO | |
| >Scheduled Protocol Code Sequence | 0040,0008 | SQ | |
| >>Code Value | 0008,0100 | SH | |
| >>Coding Scheme Designator | 0008,0102 | SH | |
| >>Code Meaning | 0008,0104 | LO | |
| >Scheduled Procedure Step ID | 0040,0009 | SH | |
| >Scheduled Procedure Step Location | 0040,0011 | SH | |
| >Pre-Medication | 0040,0012 | LO | |

Table 18: Worklist request identifier: Requested Procedure Module

| Attribute Name | Tag | VR | Note |
|---|-----------|----|------|
| Referenced Study Sequence | 0008,1110 | SQ | |
| >Referenced SOP Class UID | 0008,1150 | UI | |
| >Referenced SOP Instance UID | 0008,1155 | UI | |
| Study Instance UID | 0020,000D | UI | |
| Requested Procedure Description | 0032,1060 | LO | |
| Requested Procedure Code Sequence | 0032,1064 | SQ | |
| >Code Value | 0008,0100 | SH | |
| >Coding Scheme Designator | 0008,0102 | SH | |
| >Code Meaning | 0008,0104 | LO | |
| Requested Procedure ID | 0040,1001 | SH | |
| Reason for the Requested Procedure | 0040,1002 | LO | |
| Requested Procedure Priority | 0040,1003 | SH | |
| Patient Transport Arrangements | 0040,1004 | LO | |
| Requested Procedure Location | 0040,1005 | LO | |
| Names of Intended Recipients of Results | 0040,1010 | PN | |
| Requested Procedure Comments | 0040,1400 | LT | |

When on an item from the Worklist an examination is performed, the Application selection is performed automatically based on the information received in the WLM entry:

- First the X-Ray Modality will search for the first received Scheduled Protocol Code Value (contained in the Scheduled Protocol Code Sequence (0040,0008)), which is equal to an existing ApplicationCodeValue in EPX. If this match has been found, the corresponding EPX Application will be automatically selected.
- When no match found, the X-Ray Modality will check if the received Scheduled Procedure Step Description (0040, 0007) matches with an existing

- ApplicationCodeValue in EPX. If this match has been found, the corresponding EPX Application will be automatically selected.
- When no match found, the X-Ray Modality will check if the first received Requested Procedure Code Value (contained in the Requested Procedure Code Sequence (0032,1064)) matches with an existing ApplicationCodeValue in EPX. If this match has been found, the corresponding EPX Application will be automatically selected.
- When no match found, the X-Ray Modality will check if the received Requested Procedure Description (0032, 1060) matches with an existing ApplicationCodeValue in EPX. If that exist the corresponding application will be selected. If this match has been found, the corresponding EPX Application will be automatically selected.
- When no match found, the X-Ray will take the Default Application group name , default Application name and Default procedure name as is in EPX Customization.

Note: In case of a non-Default automatically selected EPX Application, the first visible EPX Procedure for that Application will be selected.

Table 19: Worklist request identifier: Imaging Service Request Module

| Attribute Name | Tag | VR | Note |
|--|-----------|----|------|
| Accession Number | 0008,0050 | SH | |
| Referring Physician's Name | 0008,0090 | PN | |
| Requesting Physician | 0032,1032 | PN | |
| Requesting Service | 0032,1033 | LO | |
| Reason for the Imaging Service Request | 0040,2001 | LT | |
| Issue Date of Imaging Service Request | 0040,2004 | DA | |
| Issue Time of Imaging Service Request | 0040,2005 | TM | |
| Imaging Service Request Comments | 0040,2400 | LT | |

Table 20: Worklist request identifier: SOP Common Module

| Attribute Name | Tag | VR | Note |
|------------------------|-----------|----|---|
| Specific Character Set | 0008,0005 | CS | ISO_IR 100, ISO_IR 13, ISO_IR 14, ISO_IR 87 or ISO_IR 159 |

The behavior of the RIS AE for status codes in a Modality Worklist C-FIND response is presented in Table 21.

Table 21: Modality Worklist C-FIND Response Status Handling Behavior

| Service Status | Error Code | Further Meaning | Behavior |
|----------------|------------|---|--|
| Success | 0000 | Matching is complete - No final Identifier is supplied. | The result is reported to the user and is logged. |
| Refused | A700 | Out of Resources | Stops with processing the C-Find Response(s) from the SCP. The reason is logged and the failure is reported to the user. |

| Service Status | Error Code | Further Meaning | Behavior |
|----------------|-----------------------|---|---|
| Failed | A900 | Identifier Does Not Match SOP Class | Stops with processing the C-Find Response(s) from the SCP. The reason is logged and the failure is reported to the user. The responses received before the failure are displayed to the user. |
| | C001 | Unable to process | Stops with processing the C-Find Response(s) from the SCP. The reason is logged and the failure is reported to the user. The responses received before the failure are displayed to the user. |
| Cancel | FE00 | Matching terminated due to Cancel Match request | Stops with processing the C-Find Response(s) from the SCP. The responses received before the cancel are displayed to the user. |
| Pending | FF00 | Matches are continuing - Current Match is supported in the same manner as supplied and any Optional Keys were Required Keys. | Continues with processing of the C-Find Response(s) from the SCP |
| | FF01 | Matches are continuing - Warning that one or more Optional Keys were not supported for existence for this Identifier. | Continues with processing of the C-Find Response(s) from the SCP. |
| * | Any other status code | • | The association is aborted using A-ABORT. The reason is logged and the failure is reported to the user. The responses received earlier are displayed to the user. |

The behavior of the RIS AE during communication failure is presented in Table 22.

Table 22: Modality Worklist Communication Failure Behavior

| Exception | Behavior |
|----------------------|--|
| Timeout | The query is marked as failed. The association is aborted using A-ABORT. The reason is logged and reported to the user. The RIS AE stops processing the C-FIND Response(s) from the SCP. |
| Association aborted | If the association is aborted using A-ABORT, the query is marked as failed. The reason is logged and failure is reported to the user. Stops with processing the C-FIND Response(s) from the SCP. |
| Association rejected | The query is marked as failed. The reason is logged and failure is reported to the user. No C-FIND request performed. |

4.2.1.3.2. Create and Set Modality Performed Procedure Step

4.2.1.3.2.1. Description and Sequencing of Activities

For each MPPS Job, a new association towards the modality Performed Procedure Step is established and closed when the MPPS Job has been transmitted. There are three kinds of MPPS Jobs:

- MPPS Create Job. Only a N-CREATE request with status "IN PROGRESS" is transmitted. Once the response is received, the association is closed. The MPPS Create Job is submitted when:
 - A Worklist examination is selected for acquisition;
 - A local examination is selected for acquisition and the system is configured to be connected to an IHE compatible RIS.

- An already Completed Worklist examination or an already Completed local examination, is re-selected for acquisition (IHE Append Use Case).
- MPPS Set Job. Only a N-SET request is transmitted. The status field will
 respectively be set to "DISCONTINUED" or "COMPLETED". Once the
 response is received, the association is closed. The MPPS Set Job is
 submitted when:
 - An examination is discontinued/deleted/restored to solve patient mixing or closed and the MPPS Create Job is already handled (transmitted).
- MPPS Create & Set Job. Over the same association both the N-CREATE request and the N-SET request corresponding to the same examination are transmitted. The MPPS Create & Set Job is submitted when:
 - A local examination is discontinued/deleted/restored to solve patient mixing or closed and the system is configured to be connected to a non-IHE compatible RIS.
 - An examination is discontinued/deleted/restored to solve patient mixing or closed and the MPPS Create Job is not already handled (not transmitted). In such case the MPPS Create & Set Job replaces the MPPS Create Job.

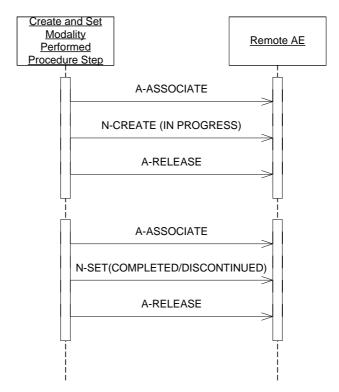


Figure 5 Sequencing of RWA separate MPPS Create and separate MPPS Set Job (e.g. for a Worklist examination)

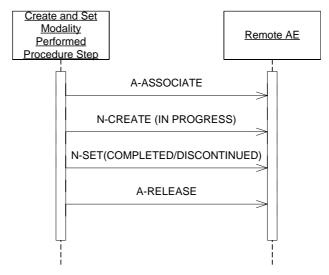


Figure 6 Sequencing of RWA MPPS Create and Set Job (e.g. if configured, for a local examination)

4.2.1.3.2.2. Proposed Presentation Contexts

Each time an association is initiated, the RIS AE proposes one presentation context to be used on that association. The presentation context proposed by the RIS AE for Create and Set Modality Performed Procedure Step is defined in Table 23.

Table 23 Proposed Presentation Contexts for RIS AE Create and Set Modality
Performed Procedure Step

| Presentation Context Table | | | | | | |
|---|-------------------------|-------------------|---|------|-------------|--|
| Abstract Syntax Transfer Syntax | | | | | Extended | |
| Name | UID | Name List | UID List | Role | Negotiation | |
| Modality Performed Procedure Step SOP Class | 1.2.840.10008.3.1.2.3.3 | ILE ELE EBE | 1.2.840.10008.1.2 1.2.840.10008.1.2.1 1.2.840.10008.1.2.2 | SCU | None | |

The implementation chooses ELE transfer syntax in case multiple transfer syntaxes are accepted in the association acceptance.

All details regarding the specific conformance, including response behavior to all status codes, both from an application level and communication errors are provided in Table 37 Table 38, and Table 39.

4.2.1.3.2.3. SOP Specific Conformance for SOP Classes

The set of attributes within an N-CREATE and N-SET messages is fixed and it does not depend on configuration settings. In an N-CREATE message, all possible attributes and attribute sequences used in the N-SET are forecasted by defining the attributes and settings their values to NULL. When an N-SET message is transmitted, it may occur that a forecasted attribute isn't actually used. Table 24 up till Table 29 indicate whether or not an attribute and attribute value is sent during N-CREATE. Table 31 up till Table 36 indicate whether or not an attribute and attribute value is sent during MPPS N-SET.

Table 24: N-CREATE MPPS Request Identifier: SOP Common Module

| Attribute Name | Tag | VR | Note |
|------------------------|-----------|----|---|
| Specific Character Set | 0008,0005 | SQ | ISO_IR 100, ISO_IR 13, ISO_IR 14, ISO_IR 87 or ISO_IR 159 |

Table 25: N-CREATE MPPS Request Identifier: Image Acquisition Results Module

| Attribute Name | Tag | VR | Note |
|-------------------------------------|-----------|----|--|
| Modality | 0008,0060 | CS | Applied Value(s): XA |
| Study ID | 0020,0010 | SH | If no Study ID is known, the Accession Number will be used as value. |
| Performed Action Item Code Sequence | 0040,0260 | SQ | |
| >Code Value | 0008,0100 | SH | |
| >Coding Scheme Designator | 0008,0102 | SH | |
| >Code Meaning | 0008,0104 | LO | |
| Performed Series Sequence | 0040,0340 | SQ | Sequence will be empty when there are no images to report |

Table 26: N-CREATE MPPS Request Identifier: Performed Procedure Step Information Module

| Attribute Name | Tag | VR | Note |
|--------------------------------------|-----------|----|--|
| Procedure Code Sequence | 0008,1032 | SQ | |
| >Code Value | 0008,0100 | SH | |
| >Coding Scheme Designator | 0008,0102 | SH | |
| >Code Meaning | 0008,0104 | LO | |
| Performed Station AE Title | 0040,0241 | AE | AE Title as configured by the RIS/CIS unit. |
| Performed Station Name | 0040,0242 | SH | |
| Performed Location | 0040,0243 | SH | Always Empty |
| Performed Procedure Step Start Date | 0040,0244 | DA | |
| Performed Procedure Step Start Time | 0040,0245 | TM | |
| Performed Procedure Step End Date | 0040,0250 | DA | |
| Performed Procedure Step End Time | 0040,0251 | TM | |
| Performed Procedure Step Status | 0040,0252 | CS | |
| Performed Procedure Step ID | 0040,0253 | SH | |
| Performed Procedure Step Description | 0040,0254 | LO | Based on configuration the value is based on: - schedule procedure step description (WLM) - requested procedure step description (WLM) - internally generated performed procedure description. |
| Performed Procedure Type Description | 0040,0255 | LO | |

Table 27: N-CREATE MPPS Request Identifier: Performed Procedure Step Relationship Module

| Attribute Name | Tag | VR | Note |
|------------------------------|-----------|----|------|
| Referenced Patient Sequence | 0008,1120 | SQ | |
| >Referenced SOP Class UID | 0008,1150 | UI | |
| >Referenced SOP Instance UID | 0008,1155 | UI | |
| Patient's Name | 0010,0010 | PN | |
| Patient ID | 0010,0020 | LO | |
| Patient's Birth Date | 0010,0030 | DA | |

| Attribute Name | Tag | VR | Note |
|---------------------------------------|-----------|----|--------------------------------------|
| Patient's Sex | 0010,0040 | CS | |
| Scheduled Step Attribute Sequence | 0040,0270 | SQ | |
| >Accession Number | 0008,0050 | SH | Empty in case of an unscheduled exam |
| >Referenced Study Sequence | 0008,1110 | SQ | Empty in case of an unscheduled exam |
| >>Referenced SOP Class UID | 0008,1150 | UI | |
| >>Referenced SOP Instance UID | 0008,1155 | UI | |
| >Study Instance UID | 0020,000D | UI | |
| >Requested Procedure Description | 0032,1060 | LO | Empty in case of an unscheduled exam |
| >Scheduled Procedure Step Description | 0040,0007 | LO | Empty in case of an unscheduled exam |
| >Scheduled Action Item Code Sequence | 0040,0008 | SQ | Empty in case of an unscheduled exam |
| >>Code Value | 0008,0100 | SH | |
| >>Coding Scheme Designator | 0008,0102 | SH | |
| >>Code Meaning | 0008,0104 | LO | |
| >Scheduled Procedure Step ID | 0040,0009 | SH | Empty in case of an unscheduled exam |
| >Requested Procedure ID | 0040,1001 | SH | Empty in case of an unscheduled exam |

Table 28: N-CREATE MPPS Request Identifier: Billing and Material Management Codes Module

| Attribute Name | Tag | VR | Note |
|---------------------------|-----------|----|--------------|
| Film Consumption Sequence | 0040,0321 | SQ | Always empty |

Table 29: N-CREATE MPPS Request Identifier: Extended Radiation Dose Module

| Attribute Name | Tag | VR | Note |
|------------------------------|-----------|----|--------------------------------|
| Image Area Dose Product | 0018,115E | DS | |
| Total Time of Fluoroscopy | 0040,0300 | US | |
| Total Number of Exposures | 0040,0301 | US | |
| Entrance Dose | 0040,0302 | US | |
| Entrance Dose in mGy | 0040,8302 | DS | |
| Private Creator Group 0041 | 0041,0010 | LO | Applied value(s): INTEGRIS 1.0 |
| Total Number of Frames | 0041,1041 | US | |
| Private Creator Group 0041 | 0041,0010 | LO | Applied value(s): INTEGRIS 1.0 |
| Accumulated Fluoroscopy Dose | 0041,1020 | DS | |
| Accumulated Exposure Dose | 0041,1030 | DS | |
| Total Dose | 0041,1040 | DS | |

Table 30: N-CREATE MPPS Request Identifier: Private Exposure (Fluo Stored) Module

| Attribute Name | Tag | VR | Note |
|------------------------------------|------------|----|--------------------------------|
| Private Creator Group 0041 | 0041, 0010 | LO | Applied value(s): INTEGRIS 1.0 |
| Exposure Information Sequence | 0041,1050 | SQ | |
| >Private Creator Group 0009 | 0009, 0010 | LO | |
| > Exposure Channel | 0009, 1008 | CS | |
| > Exposure Start Time | 0009,1032 | TM | |
| > Scan Option | 0018,0022 | CS | |
| > KVP | 0018, 0060 | DS | |
| > Distance Source to Detector(SID) | 0018,1110 | DS | |
| > Exposure Time | 0018,1150 | IS | |
| > X-ray Tube Current | 0018,1151 | IS | |
| > Intensifier Size | 0018,1162 | DS | |
| > Positioner Primary Angle | 0018,1510 | DS | |
| > Positioner Secondary Angle | 0018,1511 | DS | |
| > APR Name | 0019,2000 | LO | |
| > Frame Rate | 0019,2040 | DS | |
| >Private Creator Group 0021 | 0021, 0010 | LO | |

| Attribute Name | Tag | VR | Note |
|------------------------------|------------|----|------|
| > Exposure Number | 0021, 1012 | IS | |
| >Private Creator Group 0029 | 0029, 0010 | LO | |
| > Number of Exposure Results | 0029,3008 | IS | |

Table 31: N-SET MPPS Request Identifier: Image Acquisition Results Module

| Attribute Name | Tag | VR | Note |
|---|-----------|----|--|
| Performed Action Item Code Sequence | 0040,0260 | SQ | Sequence remains empty |
| >Code Value | 0008,0100 | SH | |
| >Coding Scheme Designator | 0008,0102 | SH | |
| >Code Meaning | 0008,0104 | LO | |
| Performed Series Sequence | 0040,0340 | SQ | May empty when no images to be reported |
| >Performing Physician's Name | 0008,1050 | PN | |
| >Operators Name | 0008,1070 | PN | |
| >Protocol Name | 0018,1030 | LO | |
| >Series Instance UID | 0020,000E | UI | |
| >Series Description | 0008,103E | LO | |
| >Retrieve AE Title | 0008,0054 | ΑE | |
| >Referenced Image Sequence | 0008,1140 | SQ | |
| >>Referenced SOP Class UID | 0008,1150 | UI | |
| >>Referenced SOP Instance UID | 0008,1155 | UI | |
| >Referenced Standalone SOP Instance Sequence | 0040,0220 | SQ | Refers to Dicom Object that were transferred to the Image Archive. |
| >>Referenced SOP Class UID | 0008,1150 | UI | |
| >>Referenced SOP Instance UID | 0008,1155 | UI | |

Table 32: N-SET MPPS Request Identifier: Performed Procedure Step Information Module

| Attribute Name | Tag | VR | Note |
|--------------------------------------|-----------|----|---|
| Procedure Code Sequence | 0008,1032 | SQ | |
| >Code Value | 0008,0100 | SH | |
| >Coding Scheme Designator | 0008,0102 | SH | |
| >Code Meaning | 0008,0104 | LO | |
| Performed Procedure Step End Date | 0040,0250 | DA | |
| Performed Procedure Step End Time | 0040,0251 | TM | |
| Performed Procedure Step Status | 0040,0252 | CS | Applied Values: COMPLETED or DISCONTINUED |
| Performed Procedure Step Description | 0040,0254 | LO | May be Empty by configuration |
| Performed Procedure Type Description | 0040,0255 | LO | |

Table 33: N-SET MPPS Request Identifier: Extended Radiation Dose Module

| Attribute Name | Tag | VR | Note |
|------------------------------|-----------|----|--------|
| Image Area Dose Product | 0018,115E | DS | |
| Total Time of Fluoroscopy | 0040,0300 | US | |
| Total Number of Exposures | 0040,0301 | US | |
| Entrance Dose | 0040,0302 | US | In dGy |
| Entrance Dose in mGy | 0040,8302 | DS | In mGy |
| Private Creator Group 0041 | 0041,0010 | LO | |
| Total Number of Frames | 0041,1041 | US | |
| Private Creator Group 0041 | 0041,0010 | LO | |
| Accumulated Fluoroscopy Dose | 0041,1020 | DS | |
| Accumulated Exposure Dose | 0041,1030 | DS | |

| Attribute Name | Tag | VR | Note |
|----------------|-----------|----|------|
| Total Dose | 0041,1040 | DS | |

Table 34: : N-SET MPPS Request Identifier Identifier: Private Exposure (Fluo Stored) Module

| Attribute Name | Tag | VR | Note |
|------------------------------------|------------|----|--------------------------------|
| Private Creator Group 0041 | 0041, 0010 | LO | Applied value(s): INTEGRIS 1.0 |
| Exposure Information Sequence | 0041,1050 | SQ | |
| >Private Creator Group 0009 | 0009, 0010 | LO | |
| > Exposure Channel | 0009, 1008 | CS | |
| > Exposure Start Time | 0009,1032 | TM | |
| > Scan Option | 0018,0022 | CS | |
| > KVP | 0018, 0060 | DS | |
| > Distance Source to Detector(SID) | 0018,1110 | DS | |
| > Exposure Time | 0018,1150 | IS | |
| > X-ray Tube Current | 0018,1151 | IS | |
| > Intensifier Size | 0018,1162 | DS | |
| > Positioner Primary Angle | 0018,1510 | DS | |
| > Positioner Secondary Angle | 0018,1511 | DS | |
| > APR Name | 0019,2000 | LO | |
| > Frame Rate | 0019,2040 | DS | |
| >Private Creator Group 0021 | 0021, 0010 | LO | |
| > Exposure Number | 0021, 1012 | IS | |
| >Private Creator Group 0029 | 0029, 0010 | LO | |
| > Number of Exposure Results | 0029,3008 | IS | |

Table 35: N-SET MPPS Request Identifier: Billing and Material Management Codes Module

| Attribute Name | Tag | VR | Note |
|---------------------------|-----------|----|---|
| Film Consumption Sequence | 0040,0321 | SQ | |
| >Medium Type | 2000,0030 | CS | |
| >Film Size ID | 2010,0050 | CS | DICOM defined terms are extended with the "ANY FILM" term |
| >Number of Films | 2100,0170 | IS | |

Table 36: N-SET MPPS Request Identifier: SOP Common Module

| Attribute Name | Tag | VR | Note |
|------------------------|-----------|----|---|
| Specific Character Set | 0008,0005 | CS | ISO_IR 100, ISO_IR 13, ISO_IR 14, ISO_IR 87 or ISO IR 159 |

Note: The SOP Common Module is also send during the N-SET Request

Referenced Image Sequence (0008,1140) and to Referenced Standalone SOP Instance Sequence (0040,0220) report all Image Series which have been transferred to the Image Archive.

The behavior of the RIS AE for status codes in an MPPS N-CREATE response and N-SET response is presented in Table 37 and Table 38 respectively. In case of the retransmission attempt each message stored in the persistent queue is sent over a separate association.

Table 37: MPPS N-CREATE Response Status Handling Behavior

| Service Status | Error Code | Further Meaning | Behavior |
|----------------|-----------------------|-----------------------|--|
| Success | 0000 | Successful operation. | The notify status of the related examination is updated (set to inprogress). The examination status is not changed (e.g. still in progress). |
| Failure | 0213 | Resource limitation | The message contents is made persistent and the message is added to the persistent queue and waits for the next retransmission attempt. The examination status is not changed (e.g. still in progress). |
| * | Any other status code | • | If the response status is reported during initial transmission the message contents is made persistent and the message is added to the persistent queue. If this response status is the result of the retransmission attempt related examination is updated to the state as if the transmission succeeded. This means that the notify status of the related examination is updated (set to inprogress) and if this response status is the result of the retransmission attempt message is removed from the persistent queue. The examination status is not changed (e.g. still in progress). The response status is logged as a warning. |

Table 38: MPPS N-SET Response Status Handling Behavior

| Service Status | Error Code | Further Meaning | Behavior |
|----------------|-----------------------|-----------------------|--|
| Success | 0000 | Successful operation. | The notify status of the related examination is updated (set to notified). The examination status is set to COMPLETED and it is logged. |
| Failure | 0213 | Resource limitation | The message contents is made persistent and the message is added to the persistent queue and waits for the next retransmission attempt. The examination status is set to CLOSED. |
| * | Any other status code | • | If this response status is reported during initial transmission the message contents is made persistent and the message is added to the persistent queue. If this response status is the result of the retransmission attempt related examination is updated to the state as if the transmission succeeded and the message is removed from the persistent queue. Than the notify status of the related examination is updated (set to notified). The response status is logged as a warning. The examination status is set to COMPLETED. |

The behavior of the RIS AE during communication failure is summarized in Table 39.

Table 39: MPPS Communication Failure Behavior (N-SET, N CREATE)

| Exception | Behavior |
|----------------------|--|
| Timeout | The Association is aborted using A-ABORT. The reason is logged and reported to the user. The message content is made persistent and the message is added to the persistent queue and waits for the next retransmission attempt. The examination status is set to CLOSED. |
| Association aborted | The command is marked as failed. The reason is logged and reported to the user. The message content is made persistent and the message is added to the persistent queue and waits for the next retransmission attempt. The examination status is set to CLOSED. |
| Association rejected | The command is marked as failed. The reason is logged and reported to the user. The message content is made persistent and the message is added to the persistent queue and waits for the next retransmission attempt. The examination status is set to CLOSED. |

4.2.1.3.3. Verify Application Level Communication

4.2.1.3.3.1. Description and Sequencing of Activities

For each Verify Application Level Communication request, an association towards the remote system is established and a C-ECHO request is transmitted. Once the response is received, the association is closed.

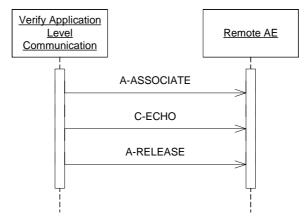


Figure 7 Sequencing of RWA Verify Application Level Communication

4.2.1.3.3.2. Proposed Presentation Contexts

Each time an association is initiated, the RIS AE proposes one presentation contexts to be used on that association. The presentation context proposed by the RIS AE for Verify Application Level Communication is defined in Table 40.

Table 40: Proposed Presentation Contexts for RIS AE Verify Application Level Communication

| Presentation Context Table | | | | | | |
|----------------------------|-------------------|-------------------|---|----------|-------------|--|
| Abs | stract Syntax | Tra | Dala | Extended | | |
| Name | UID | Name List | UID List | Role | Negotiation | |
| Verification | 1.2.840.10008.1.1 | ILE ELE EBE | 1.2.840.10008.1.2 1.2.840.10008.1.2.1 1.2.840.10008.1.2.2 | SCU | None | |

The implementation chooses ELE transfer syntax in case multiple transfer syntaxes are accepted in the association acceptance.

4.2.1.3.3.3. SOP Specific Conformance for SOP Classes

The behavior of the RIS AE for status codes in an Verification response is summarized in Table 41.

Table 41: Verification C-ECHO Response Status Handling Behavior

| Service Status | Error Code | Further Meaning | Behavior |
|----------------|-----------------------|-----------------------|--|
| Success | 0000 | Successful operation. | The success is reported to the operator. |
| * | Any other status code | * | The failure is reported to the operator. |

The behavior of the RIS AE during communication failure is summarized in Table 42.

Table 42: Verification Communication Failure Behavior

| Exception | Behavior |
|----------------------|--|
| Timeout | The association is aborted using A-ABORT. The reason is logged and reported to the user. |
| Association aborted | The reason is logged and failure is reported to the user. |
| Association rejected | The reason is logged and failure is reported to the user. |

4.2.1.4. Association Acceptance Policy

The RIS AE does not accept associations.

4.2.2. ACP AE

Every detail of the ACP AE shall be completely specified under this section.

4.2.2.1. SOP Classes

The ACP AE provides Standard Conformance to the SOP Classes presented in Table 43.

Table 43: SOP Classes for ACP AE

| SOP Class Name | SOP Class UID | SCU | SCP |
|----------------------------------|------------------------------|-----|-----|
| Secondary Capture Image Storage | 1.2.840.10008.5.1.4.1.1.7 | Yes | Yes |
| X-Ray Angiographic Image Storage | 1.2.840.10008.5.1.4.1.1.12.1 | Yes | Yes |

| SOP Class Name | SOP Class UID | SCU | SCP |
|--|-----------------------------|-----|-----|
| Patient Root Query/Retrieve Information Model – FIND | 1.2.840.10008.5.1.4.1.2.1.1 | Yes | No |
| Patient Root Query/Retrieve Information Model – MOVE | 1.2.840.10008.5.1.4.1.2.1.2 | Yes | No |
| Study Root Query/Retrieve Information Model – FIND | 1.2.840.10008.5.1.4.1.2.2.1 | Yes | No |
| Study Root Query/Retrieve Information Model – MOVE | 1.2.840.10008.5.1.4.1.2.2.2 | Yes | No |
| Storage Commitment Push Model | 1.2.840.10008.1.20.1 | Yes | No |
| Basic Grayscale Print Management (Meta) | 1.2.840.10008.5.1.1.9 | Yes | No |
| >Basic Film Session | 1.2.840.10008.5.1.1.1 | Yes | No |
| >Basic Film Box | 1.2.840.10008.5.1.1.2 | Yes | No |
| >Basic Grayscale Image Box | 1.2.840.10008.5.1.1.4 | Yes | No |
| >Printer | 1.2.840.10008.5.1.1.16 | Yes | No |
| Verification | 1.2.840.10008.1.1 | Yes | Yes |

Note: Any SOP specific behavior is documented later in the conformance statement in the applicable SOP specific conformance section.

4.2.2.2. Association Policies

This section contains a description of the general association establishment and acceptance policies of the ACP AE.

4.2.2.2.1. General

The ACP AE always proposes the DICOM Application Context Name (ACN) presented in Table 44. The maximum PDU length for receiving data is unrestricted and can be configured (0< max. PDU < 2³² -1 Bytes). The PDU length for sending data is unrestricted.

Table 44: DICOM Application Context

| Application Context Name | 1.2.840.10008.3.1.1.1 |
|--------------------------|-----------------------|
|--------------------------|-----------------------|

4.2.2.2.2. Number of Associations

As a result of local activities, the ACP AE (SCU) can initialize a maximum of six simultaneous associations. One association may be used to issue storage commitment or transfer images requests, another association may be used to find remote Series of Images, another association may be used to move remote Series of Images, another association may be used to print images, another association may be used to handle storage commitment notifications, and finally another association may be used to verify application level communication.

The maximum number of simultaneous associations supported by the ACP AE (SCP) is unlimited by default and can be configured.

Table 45: Number of Associations as an Association Initiator for ACP AE

| Maximum number of simultaneous associations | Unlimited |
|---|-----------|

4.2.2.2.3. Asynchronous Nature

The ACP AE does not support asynchronous operations except for storage commitment. After the storage commitment N-ACTION request is transmitted, storage commitment notification may be handled on another association.

Table 47: Asynchronous Nature as an Association Initiator for ACP AE

| Maximum number of outstanding asynchronous transactions | 1 |
|---|---|
|---|---|

4.2.2.2.4. Implementation Identifying Information

The value supplied for Implementation Class UID is presented in Table 48.

Table 48: DICOM Implementation Class UID and Version Name for ACP AE

| Implementation Class UID | 1.3.46.670589.7.28.5.0.1 |
|-----------------------------|--------------------------|
| Implementation Version Name | AlluraXper50ACP |

4.2.2.3. Association Initiation Policy

The ACP AE initiate associations as a result of the following events:

- Images are transferred from the Allura Xper to a remote system (see Section 4.2.2.3.1).
- The operator queries for remote Series of Images (see Section 4.2.2.3.2).
- The operator requests import of remote Series of Images (see Section 4.2.2.3.3).
- A storage commitment for archived images is requested (see Section 4.2.2.3.4).
- The operator prints local images (see Section 4.2.2.3.5).
- In the service mode, the operator verifies printer status (see Section 4.2.2.3.6).
- In the service mode, the operator verifies application level communication (see Section 4.2.2.3.7).

4.2.2.3.1. Transfer Images

4.2.2.3.1.1. Description and Sequencing of Activities

The operator can select images and request them to be sent to (pre-configured) multiple destinations. Each request is forwarded to the job queue and processed as individual request to Transfer Images. If background image transfer is configured, the ACP AE sends automatically the acquired images. It can be configured which instances will be automatically marked and the destinations where the instances are automatically sent to. The background image transfer is triggered by the image acquisition event and/or by the close examination event in the Allura Xper.

For each request to Transfer Images (i.e., transfer job), one association towards the remote system is established. Within the association, for each image, a C-STORE request is transmitted. Once the responses are received, the association is closed. A possible sequence of interactions between the ACP AE and a remote AE with only one C-STORE request is presented in Figure 8.

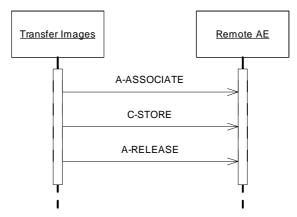


Figure 8 Sequencing of RWA Transfer Images

4.2.2.3.1.2. Proposed Presentation Contexts

Each time an association is initiated, the ACP AE proposes two presentation contexts to be used on that association. The presentation context proposed by the ACP AE for Transfer Images is defined in Table 49.

Table 49: Proposed Presentation Contexts for Transfer Images

| Presentation Context Table | | | | | |
|---|------------------------------|--|---|------|-------------|
| Abstract Syntax | | Transfer Syntax | | | Extended |
| Name | UID | Name List | UID List | Role | Negotiation |
| Secondary Capture Image Storage SOP Class | 1.2.840.10008.5.1.4.1.1.7 | ILE ELE EBE FOP ^{Note 1} | 1.2.840.10008.1.2 1.2.840.10008.1.2.1 1.2.840.10008.1.2.2 1.2.840.10008.1.2.4.70 | SCU | None |
| X-Ray Angio- graphic Image Storage SOP Class | 1.2.840.10008.5.1.4.1.1.12.1 | ILE ELE EBE FOP ^{Note 1} | 1.2.840.10008.1.2 1.2.840.10008.1.2.1 1.2.840.10008.1.2.2 1.2.840.10008.1.2.4.70 | SCU | None |

Note 1: Lossless, Non-Hierarchical, first-order prediction JPEG compression.

The implementation proposes each SOP Class only ones in the abstract syntax specifying all possible transfer syntaxes for that SOP Class. Due to the fact that the SCP has to react with a chosen transfer syntax, the per SOP Class used transfer syntax is forced by the SCP.

4.2.2.3.1.3. SOP Specific Conformance for SOP Classes

The ACP AE can exchange image data in the following formats:

- Standard Extended X-Ray Angiographic (1.2.840.10008.5.1.4.1.1.12.1)
- Standard Secondary Capture (1.2.840.10008.5.1.4.1.1.7)

X-Ray Angiographic images can either be sent with raw pixel data or processed pixel data.

The contents of Standard Extended X-Ray Angiographic Image Storage SOP Instances and Standard Secondary Capture Image Storage SOP Instances created by ACP AE conform to the DICOM X-Ray Angiographic Image IOD and Standard Secondary Capture Image IOD respectively (see Section 8.1.1.2 and Section 8.1.1.1).

The behavior of the ACP AE for status codes in an C-STORE response is summarized in Table 50.

Table 50: Storage C-STORE Response Status Handling Behavior

| Service Status | Error Code | Further Meaning | Behavior |
|----------------|-----------------------|--------------------------------------|---|
| Success | 0000 | Successful operation | The SCP has successfully stored the SOP Instances. If all SOP Instances in a send job have status success then the job is marked as completed. Success is logged. |
| Refused | A700-A7FF | Out of Resources | The association is aborted using A-ABORT and the send job is marked as failed. The failure reason is logged. |
| Error | A900-A9FF | Data Set does not match SOP Class | The association is aborted using A-ABORT and the send job is marked as failed. The failure reason is logged. |
| | C000-CFFF | Cannot Understand | The association is aborted using A-ABORT and the send job is marked as failed. The failure reason is logged. |
| Warning | B000 | Coercion of Data Elements | The SCP has successfully stored the SOP Instances. If all SOP Instances in a send job have status success then the job is marked as completed. The Warning is logged. |
| | B006 | Elements discarded | The SCP has successfully stored the SOP Instances. If all SOP Instances in a send job have status success then the job is marked as completed. The Warning is logged. |
| | B007 | Data set does not match SOP class | The SCP has successfully stored the SOP Instances. If all SOP Instances in a send job have status success then the job is marked as completed. The Warning is logged. |
| * | Any other status code | • | The association is aborted using A-ABORT and the send job is marked as failed. The failure reason is logged. |

The behavior of the ACP AE during communication failure is summarized in Table 51.

Table 51: Storage Communication Failure Behavior

| Exception | Behavior |
|----------------------|--|
| Timeout | The association is aborted using A-ABORT and the send job is marked as failed. The failure reason is logged. |
| Association aborted | The association is aborted using A-ABORT and the send job is marked as failed. The failure reason is logged. |
| Association rejected | The association is aborted using A-ABORT and the send job is marked as failed. The failure reason is logged. |

4.2.2.3.2. Find Remote Images

4.2.2.3.2.1. Description and Sequencing of Activities

The operator is able to query a (pre-configured) remote database. The ACP AE initiates an association to the selected Remote AE and uses it to send C-FIND

requests (and receive the associated find replies). For each query a number of C-FIND requests is established in one association to the peer entity, which is released when all query results are received. An example sequencing of Activities is presented in Figure 9 and Figure 10.

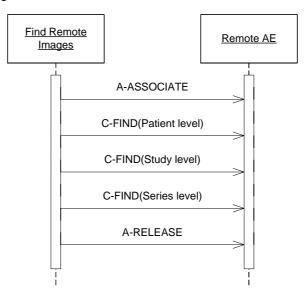


Figure 9 Sequencing of RWA Find Remote Images (Patient Root Q/R Information Model)

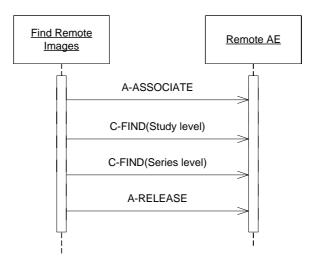


Figure 10 Sequencing of RWA Find Remote Images (Study Root Q/R Information Model)

The clinical user may cancel the query to the Image Archive or Image Display. As a result, the Allura Xper sends a C-FIND Cancel Request to the Image Archive or Image Display.

4.2.2.3.2.2. Proposed Presentation Contexts

Each time an association is initiated, the ACP AE proposes two presentation contexts to be used on that association. The presentation context proposed by the ACP AE for Find Remote Images is defined in Table 52.

Table 52: Proposed Presentation Contexts for Find Remote Images

| | Presentation Context Table | | | | | | | |
|---|-----------------------------|-----------------------|---|------|-------------|--|--|--|
| A | Abstract Syntax | Т | ransfer Syntax | | Extended | | | |
| Name | UID | Name List UID List | | Role | Negotiation | | | |
| Pat. Root Q/R Inf. Model– FIND SOP Class | 1.2.840.10008.5.1.4.1.2.1.1 | ILE ELE EBE | 1.2.840.10008.1.2 1.2.840.10008.1.2.1 1.2.840.10008.1.2.2 | SCU | None | | | |
| Study Root Q/R Inf. Model–FIND SOP Class | 1.2.840.10008.5.1.4.1.2.2.1 | ILE ELE EBE | 1.2.840.10008.1.2 1.2.840.10008.1.2.1 1.2.840.10008.1.2.2 | SCU | None | | | |

The implementation proposes each SOP Class only ones in the abstract syntax specifying all possible transfer syntaxes for that SOP Class. Due to the fact that the SCP has to react with a chosen transfer syntax, the per SOP Class used transfer syntax is forced by the SCP.

4.2.2.3.2.3. SOP Specific Conformance for SOP Classes

With the Allura Xper one can query for Series of Images. Series of Images which have the same Study Instance UID (0020,000D), Protocol Name (0018,1030), and Performing Physician's Name (0008,1050), will be presented as one query result. The Allura Xper interprets this as one query result belonging to the same examination.

A query can be done with one of the DICOM attributes presented in Table 53 up till Table 57.

Table 53: Patient Root Query/Retrieve Information Model – FIND SOP Class:

Patient level keys

| Attribute Name | Tag | VR | Matching type |
|----------------------|-----------|----|---|
| Patient's Name | 0010,0010 | PN | Single value matching or wild card matching or universal matching |
| Patient ID | 0010,0020 | LO | Single value matching or universal matching |
| Patient's Birth Date | 0010,0030 | DA | Single value matching or universal matching |
| Patient's Sex | 0010,0040 | CS | Universal matching only |

Table 54: Patient Root Query/Retrieve Information Model – FIND SOP Class :Study level keys

| Attribute Name | Tag | VR | Matching type |
|--------------------|-----------|----|---|
| Study Date | 0008,0020 | DA | Range matching or universal matching |
| Study Time | 0008,0030 | TM | Universal matching only |
| Accession Number | 0008,0050 | SH | Single value matching or wild card matching or universal matching |
| Study ID | 0020,0010 | SH | Universal matching only |
| Study Instance UID | 0020,000D | UI | Universal matching only |
| Patient ID | 0010,0020 | LO | Single value matching or universal matching |

Table 55: Patient Root Query/Retrieve Information Model – FIND SOP Class: Series level keys

| Attribute Name | Tag | VR | Matching type |
|-----------------------------|-----------|----|---|
| Modality | 0008,0060 | CS | Universal matching only |
| Series Number | 0020,0011 | IS | Universal matching only |
| Series Instance UID | 0020,000E | UI | Universal matching only |
| Performing Physician's Name | 0008,1050 | PN | Universal matching only |
| Protocol Name | 0018,1030 | LO | Single value matching or universal matching |
| Patient ID | 0010,0020 | LO | Single value matching or universal matching |
| Study Instance UID | 0020,000D | UI | Single value matching only |

Table 56: Study Root Query/Retrieve Information Model – FIND SOP Class: Study level keys

| Attribute Name | Tag | VR | Matching type |
|----------------------|-----------|----|---|
| Study Date | 0008,0020 | DA | Range matching or universal matching |
| Study Time | 0008,0030 | TM | Universal matching only |
| Accession Number | 0008,0050 | SH | Value matching or wild card matching or universal matching |
| Patient's Name | 0010,0010 | PN | Single value matching or wild card matching or universal matching |
| Patient ID | 0010,0020 | LO | Single value matching or universal matching |
| Patient's Birth Date | 0010,0030 | DA | Single value matching or universal matching |
| Patient's Sex | 0010,0040 | CS | Universal matching only |
| Study ID | 0020,0010 | SH | Universal matching only |
| Study Instance UID | 0020,000D | UI | Universal matching only |

Table 57: Study Root Query/Retrieve Information Model – FIND SOP Class: Series level keys

| Attribute Name | Tag | VR | Matching type |
|-----------------------------|-----------|----|---|
| Modality | 0008,0060 | CS | Universal matching only |
| Performing Physician's Name | 0008,1050 | PN | Universal matching only |
| Protocol Name | 0018,1030 | LO | Single value matching or universal matching |
| Study Instance UID | 0020,000D | UI | Single value matching only |
| Series Instance UID | 0020,000E | UI | Universal matching only |
| Series Number | 0020,0011 | IS | Universal matching only |

The behavior of the ACP AE for status codes in an C-FIND response is summarized in Table 58.

Table 58: Query C-FIND Response Status Handling Behavior

| Service Status | Error Code | Further Meaning | Behavior |
|----------------|------------|--|--|
| Refused | A700 | Out of Resources | Stops with processing the C-Find Response(s) from the SCP. The reason is logged and the failure is reported to the user. |
| Failed | A900 | Identifier Does Not Match SOP Class | Stops with processing the C-Find Response(s) from the SCP. The reason is logged and the failure is reported to the user. |

| Service Status | Error Code | Further Meaning | Behavior |
|----------------|-----------------------|---|---|
| | Cxxx | Unable to process | Stops with processing the C-Find Response(s) from the SCP. The reason is logged and the failure is reported to the user. |
| Cancel | FE00 | Matching terminated due to Cancel Match request | Stops with processing the C-Find Response(s) from the SCP. Results already received up to that point are displayed to the operator. |
| Success | 0000 | Matching is complete - No final Identifier is supplied. | Stops with processing the C-Find Response(s) from the SCP. All results are displayed to the operator. |
| Pending | FF00 | Matches are continuing - Current Match is supported in the same manner as supplied and any Optional Keys were Required Keys. | Continues with processing of the C- Find Response(s) from the SCP |
| | FF01 | Matches are continuing - Warning that one or more Optional Keys were not supported for existence for this Identifier. | Continues with processing of the C-Find Response(s) from the SCP. |
| * | Any other status code | * | The association is aborted using A-ABORT. The reason is logged and the failure is reported to the user. |

The behavior of the ACP AE during communication failure is presented in Table 59.

Table 59: Query Communication Failure Behavior

| Exception | Behavior |
|----------------------|--|
| Timeout | The query is marked as failed. The association is aborted using A-ABORT. The reason is logged and reported to the user. The ACP AE stops processing the C-FIND Response(s) from the SCP. |
| Association aborted | If the association is aborted using A-ABORT, the query is marked as failed. The reason is logged and failure is reported to the user. Stops with processing the C-FIND Response(s) from the SCP. |
| Association rejected | The query is marked as failed. The reason is logged and failure is reported to the user. No C-FIND request performed. |

4.2.2.3.3. Move Remote Images

4.2.2.3.3.1. Description and Sequencing of Activities

The request to Move Remote Images is forwarded to the job queue. For each move job, one association towards the remote system is established, and C-MOVE requests are transmitted. Once the responses are received, the association is closed. An example of sequencing of activities is presented in Figure 11.

C-MOVE requests are done on the series level.

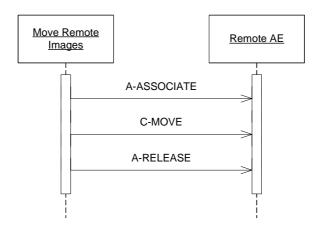


Figure 11 Sequencing of RWA Move Remote Images

The clinical user may cancel the move operation. As a result, the Allura Xper sends a C-MOVE Cancel Request to the Image Archive or Image Display.

4.2.2.3.3.2. Proposed Presentation Contexts

Each time an association is initiated, the ACP AE proposes two presentation contexts to be used on that association. The presentation context proposed by the ACP AE for Move Remote Images is defined in Table 60.

Table 60: Proposed Presentation Contexts for Move Remote Images

| | Presentation Context Table | | | | | | |
|--|-----------------------------|-------------------|---|------|-------------------------|--|--|
| A | bstract Syntax | Т | ransfer Syntax | | Extended Negotiation | | |
| Name | UID | Name List | UID List | Role | | | |
| Patient Root Query/Retrieve Information Model–MOVE SOP Class | 1.2.840.10008.5.1.4.1.2.1.2 | ILE ELE EBE | 1.2.840.10008.1.2 1.2.840.10008.1.2.1 1.2.840.10008.1.2.2 | SCU | None | | |
| Study Root Query/Retrieve Information Model–MOVE SOP Class | 1.2.840.10008.5.1.4.1.2.2.2 | ILE ELE EBE | 1.2.840.10008.1.2 1.2.840.10008.1.2.1 1.2.840.10008.1.2.2 | SCU | None | | |

The implementation proposes each SOP Class only ones in the abstract syntax specifying all possible transfer syntaxes for that SOP Class. Due to the fact that the SCP has to react with a chosen transfer syntax, the per SOP Class used transfer syntax is forced by the SCP.

4.2.2.3.3.3. SOP Specific Conformance for SOP Classes

Selecting a query result can retrieve only whole examinations. It is not possible to retrieve information if Patient ID contains the sign "greater than" or "less than" (> or <). A C-MOVE can be done with the keys presented in Table 61 or Table 62.

Table 61: Patient Root Query/Retrieve Information Model – MOVE SOP Class:
Series level attributes

| | Attribute Name | Tag | VR | Matching type |
|------------|----------------|-----------|----|------------------------------------|
| Patient ID | | 0010,0020 | PN | Single value matching or universal |

| | | | matching |
|---------------------|-----------|----|--------------|
| Study Instance UID | 0020,000D | UI | Single value |
| Series Instance UID | 0020,000E | UI | Single value |

Table 62: Study Root Query/Retrieve Information Model – MOVE SOP Class: Series level attributes

| Attribute Name | Tag | VR | Matching type |
|---------------------|-----------|----|---------------|
| Series Instance UID | 0020,000E | UI | Single value |
| Study Instance UID | 0020,000D | UI | Single value |

The behavior of the ACP AE for status codes in an C-MOVE response is summarized in Table 63.

Table 63: Query C-MOVE Response Status Handling Behavior

| Service Status | Error Code | Further Meaning | Behavior |
|----------------|-----------------------|--|--|
| Refused | A701 | Out of Resources – Unable to calculate number of matches | The move job is marked as failed. The association is released. The reason is logged and reported to the user. |
| | A702 | Out of Resources – Unable to perform suboperations | The move job is marked as failed. The association is released. The reason is logged and reported to the user. |
| | A801 | Move Destination Unknown | The move job is marked as failed. The association is released. The reason is logged and reported to the user. |
| | | | |
| Failed | A900 | Identifier Does Not Match SOP Class | The move job is marked as failed. The association is released. The reason is logged and reported to the user. |
| | Сххх | Unable to process | The move job is marked as failed. The association is released. The reason is logged and reported to the user. |
| Cancel | FE00 | Sub-operations terminated due to Cancel Indication | The move job is marked as cancelled. The association is released. The reason is logged and reported to the user. |
| Success | 0000 | Sub-operations Complete – No Failures | The move job is marked as completed. The association is released. Success is logged. |
| Warning | B000 | Sub-operations Complete – One or more Failures | The move job is marked as failed. The association is released. The reason is logged and reported to the user. |
| Pending | FF00 | Sub-operations are continuing | The move job continues. |
| * | Any other status code | * | The association is aborted using A-ABORT. The reason is logged and the failure is reported to the user. |

The behavior of the ACP AE during MOVE Communication failure is presented in Table 64.

Table 64: Move Communication Failure Behavior

| Exception | Behavior |
|----------------------|--|
| Timeout | The query is marked as failed. The association is aborted using A-ABORT. The reason is logged and reported to the user. The ACP AE stops processing the C-FIND Response(s) from the SCP. |
| Association aborted | If the association is aborted using A-ABORT, the query is marked as failed. The reason is logged and failure is reported to the user. Stops with processing the C-FIND Response(s) from the SCP. |
| Association rejected | The query is marked as failed. The reason is logged and failure is reported to the user. No C-FIND request performed. |

4.2.2.3.4. Request Storage Commitment

4.2.2.3.4.1. Description and Sequencing of Activities

If the Remote AE is configured as an Image Archive and images have been sent to that Image Archive, the ACP AE will request storage commitment for instances of these images before it closes the examination. The request is forwarded to the job queue and processed as individual request to Request Storage Commitment. Only if a corresponding storage commitment notification is successfully received, the examination is completed.

For each request to Request Storage Commitment, one association towards the remote system is established, and the N-ACTION request is transmitted. The storage commitment request (N-ACTION) and confirmation (N-EVENT-REPORT) can be handled either in a synchronous (see Figure 12) or asynchronous (see Figure 13) way (a configurable item). The ACP AE can wait for synchronous report for a specified amount of time (configurable) and after that, it will request for releasing the association. As a result, the Storage Commit SCP must then request a new association to confirm the storage commit asynchronously.

The successful completion of the storage commitment request job only indicates that the N-ACTION request has been successfully transmitted to the Remote AE. In case of a synchronous storage commitment, the examination is marked as completed right after the successful completion of the storage commitment request job. In case of a asynchronous storage commitment, the examination is marked as completed only if a corresponding storage commitment notification from the Remote AE has been successfully received.

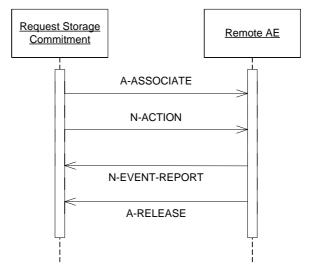


Figure 12 Sequencing of RWA Request Storage Commitment (synchronous)

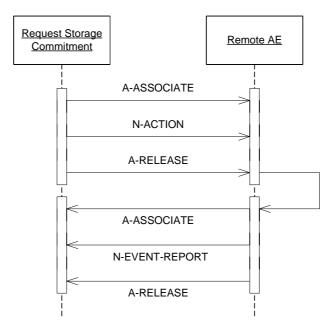


Figure 13 Sequencing of RWA Request Storage Commitment (asynchronous)

4.2.2.3.4.2. Proposed Presentation Contexts

Each time an association is initiated, the ACP AE proposes one presentation context to be used on that association. The presentation context proposed by the ACP AE for Request Storage Commitment is defined in Table 65.

Table 65: Proposed Presentation Contexts for Request Storage Commitment

| Presentation Context Table | | | | | | |
|---------------------------------|------------------------|-----------------------|---|------|-------------|--|
| Abstract Syntax Transfer Syntax | | | | | Extended | |
| Name | UID | Name List UID List | | Role | Negotiation | |
| Storage Commit Push Model | 1.2.840.10008.1.20.1.1 | ILE ELE EBE | 1.2.840.10008.1.2 1.2.840.10008.1.2.1 1.2.840.10008.1.2.2 | SCU | None | |

The implementation proposes the SOP Class only ones in the abstract syntax specifying all possible transfer syntaxes for that SOP Class. Due to the fact that the SCP has to react with a chosen transfer syntax, the per SOP Class used transfer syntax is forced by the SCP.

4.2.2.3.4.3. SOP Specific Conformance for SOP Classes

4.2.2.3.4.3.1. Storage Commitment Operations (N-ACTION)

The behavior of the ACP AE for status codes in the N-ACTION response is summarized in Table 66.

Table 66: Storage Commitment N-ACTION Response Status Handling Behavior

| Service Status | Error Code | Further Meaning | Behavior |
|----------------|-----------------------|----------------------|--|
| Success | 0000 | Successful operation | The storage commitment request has been successfully sent. The storage commitment request job is marked as completed. Success is logged. |
| * | Any other status code | * | The association is aborted using A-ABORT. The storage commitment request job is marked as failed. The failure is also logged. |

The behavior of the ACP AE during communication failure is summarized in Table 67.

Table 67: Storage Commitment Communication Failure Behavior

| Exception | Behavior |
|----------------------|---|
| Timeout | The association is aborted using A-ABORT and the storage commitment request job is marked as failed. The examination remains not completed. The failure reason is logged. |
| Association aborted | The association is aborted using A-ABORT and the storage commitment request job is marked as failed. The examination remains not completed. The failure reason is logged. |
| Association rejected | The association is aborted using A-ABORT and the storage commitment request job is marked as failed. The examination remains not completed. The failure reason is logged. |

4.2.2.3.4.3.2. Storage Commitment Operations (N- EVENT-REPORT)

The behavior of the ACP AE for event types within N-ACTION is presented in Table 68.

Table 68: Storage Commitment N-EVENT-REPORT Behavior

| Event Type | Event Type ID | Behavior |
|--|---------------|---|
| Storage Commitment Request Successful | 1 | The Examination is marked as completed and it becomes a candidate for an automatic deletion from the local database if local resources become scarce. |
| Storage Commitment Request Complete - Failures Exist | 2 | The failure is reported to the operator by not marking the examination as completed. The operator may re-transfer the image data (which was previously transferred to the Image Archive). |

The behavior of the ACP AE for status codes in the N-EVENT-REPORT response is summarized in Table 69.

Table 69: Storage Commitment N-EVENT-REPORT Response Status Handling Behavior

| Service Status | Error Code | Further Meaning | Behavior |
|----------------|-----------------------|----------------------|--|
| Success | 0000 | Successful operation | The storage commitment result has been successfully received. The SCP has successfully stored the SOP Instances. The examination is marked as completed. |
| * | Any other status code | * | The association is aborted using A-ABORT. The examination remains not completed. The failure is also logged. |

4.2.2.3.5. Print Images

4.2.2.3.5.1. Description and Sequencing of Activities

The operator can select images and request them to be printed on a printer (out of choice list of configured printers). Each request is forwarded to the job queue and processed as individual request to Print Images.

The print job consists of data describing the images and graphics to be printed as well as the requested layout and other parameters. One print job on the Allura Xper may result in a number of film sessions with the printer equal to the number of printed film sheets. Each film sheet within the print job is internally processed, converted to a STANDARD/1,1 page and then an association towards the remote Print Server is established and the page image is sent to that Print Server. Once the transmission of the film sheet is completed, the association is closed. A sequence of interactions between the ACP AE and a remote AE to print one film sheet is presented in Figure 14.

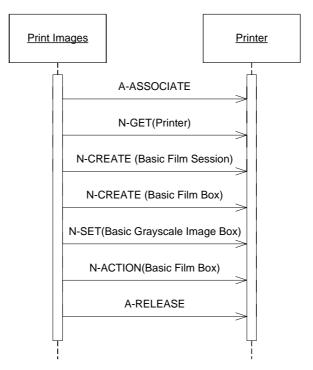


Figure 14 Sequencing of RWA Print Images

The following implementation remarks are important to achieve successful printing:

- Each film sheet is printed in a separate association
- The number of Film Boxes per Film Session is one.
- The number of images per Film Box is one. The images to be printed on one film are rendered by the ACP AE into one logical image. This logical image is very large, depending on the pixel matrix size (pixels per line, lines per image). A rough indication is 20 Mbytes. One should take this into account when selecting the DICOM printer and the printer configuration (e.g. the amount of memory).
- The ACP AE will request for releasing the association when the print command is given (i.e. the N-ACTION Request); the association is not kept open for receiving N-EVENT-REPORTs of the Printer SOP Class.

4.2.2.3.5.2. Proposed Presentation Contexts

Each time an association is initiated, the ACP AE proposes presentation contexts to be used on that association. The presentation contexts proposed by the ACP AE for Print Images is defined in Table 70.

Table 70: Proposed Presentation Contexts for Print Images

| Presentation Context Table | | | | | |
|--|------------------------|-------------------|---|----------|-------------|
| Abstract Syntax Transfer Syntax | | | | Extended | |
| Name | UID | Name UID List | | Role | Negotiation |
| Basic Grayscale Print Mgmt.Meta SOP Class | 1.2.840.10008.5.1.1.9 | ILE ELE EBE | 1.2.840.10008.1.2 1.2.840.10008.1.2.1 1.2.840.10008.1.2.2 | SCU | None |
| > Basic Film Session SOP Class | 1.2.840.10008.5.1.1.1 | ILE ELE EBE | 1.2.840.10008.1.2 1.2.840.10008.1.2.1 1.2.840.10008.1.2.2 | SCU | None |
| > Basic Film Box SOP Class | 1.2.840.10008.5.1.1.2 | ILE ELE EBE | 1.2.840.10008.1.2 1.2.840.10008.1.2.1 1.2.840.10008.1.2.2 | SCU | None |
| > Basic Grayscale Image Box SOP Class | 1.2.840.10008.5.1.1.4 | ILE ELE EBE | 1.2.840.10008.1.2 1.2.840.10008.1.2.1 1.2.840.10008.1.2.2 | SCU | None |
| > Printer SOP Class | 1.2.840.10008.5.1.1.16 | ILE ELE EBE | 1.2.840.10008.1.2 1.2.840.10008.1.2.1 1.2.840.10008.1.2.2 | SCU | None |

The implementation proposes the SOP Class only ones in the abstract syntax specifying all possible transfer syntaxes for that SOP Class. Due to the fact that the SCP has to react with a chosen transfer syntax, the per SOP Class used transfer syntax is forced by the SCP.

4.2.2.3.5.3. SOP Specific Conformance for SOP Classes

The ACP AE provides standard conformance to the Basic Grayscale Print Management Meta SOP Class. The applied order of Print Service Elements (DIMSE's) is specified in Table 71. A description and the applied optional (i.e. non-mandatory attributes as Print SCU) attributes in these Service Elements are specified as well. Note that the Service Elements order is not specified by the DICOM standard. The ACP AE does not do an explicit N-DELETE request on the created instances; these are deleted implicitly when releasing the association. Overlay, annotation (showing the values of some major identifying attributes) and shutter information is processed in the images sent to the printer.

Table 71: The Applied Order of Print Service Elements

| Service Element of SOP Class | Description |
|---|--|
| N-GET of the Printer SOP Class | Purpose is to retrieve printer information. |
| N-CREATE of the Basic Film Session SOP Class | Specifies the DICOM Printer about some general presentation parameters, applicable for all films in the Film Session. Applied attributes are: Number of Copies, Print Priority, Medium Type, Film Destination |
| N-CREATE of the Basic Film Box SOP Class | Specifies the DICOM Printer about some general presentation parameters, applicable for all images in the Film Box. Applied attributes are: Film Orientation, Film Size ID, Magnification Type, Max. Density, Configuration Information, Trim. |
| N-SET of the Basic Grayscale Image Box SOP Class | Images to be printed. Applied attributes are: Polarity |
| N-ACTION of the Basic Film Box SOP Class | Triggers the DICOM Printer to print. This actual print action is done at film box level. No attributes are present. |

Table 72 specifies the supported Service Elements, which may be generated by the Printer at any time during the association.

Table 72: The Applied Seq. of Print Service Elements and its Optional Attributes

| Service Element of SOP Class | Note |
|---|--|
| N-EVENT-REPORT of the Printer SOP Class | When N-EVENT-REPORT is received, no printer status polling on a separate connection is executed. |

An overview of the applied attributes in the applied Service Elements of the supported SOP Classes is presented in Table 73 up till Table 78. The tables use a number of abbreviations. The abbreviations used in the "Presence of ..." column are:

ALWAYS Always PresentNEVER Never Present

The abbreviations used in the "Source" column:

USER the attribute value source is from User input
 AUTO the attribute value is generated automatically

Table 73: N-GET-RQ Printer Module

| Attribute Name | Tag | VR | Value | Presence of Value | Source |
|---------------------|-----------|----|---|-------------------|---------|
| Printer Status | 2110,0010 | CS | FAILURE, NORMAL or WARNING Polling is not supported. | ALWAYS | Printer |
| Printer Status Info | 2110,0020 | CS | FILM JAM, RECEIVER FULL, SUPPLY EMPTY or SUPPLY LOW | ALWAYS | Printer |

Table 74: N-CREATE-RQ Basic Film Session Presentation Module

| Attribute Name | Tag | VR | Value | Presence of Value | Source |
|--------------------|-----------|----|---|-------------------|--------|
| Number of Copies | 2000,0010 | IS | Between 1 and 99. | ALWAYS | USER |
| Print Priority | 2000,0020 | CS | HIGH | ALWAYS | AUTO |
| Medium Type | 2000,0030 | CS | BLUE FILM, CLEAR FILM or PAPER | ALWAYS | USER |
| Film Session Label | 2000,0050 | LO | Human readable label that identifies the film session | ALWAYS | AUTO |
| Film Destination | 2000,0040 | CS | MAGAZINE or PROCESSOR | ALWAYS | AUTO |

Table 75: N-CREATE Basic Film Box Presentation Module

| Attribute Name | Tag | VR | Value | Presence of Value | Source |
|---------------------------|-----------|----|---|-------------------|--------|
| Image Display Format | 2010,0010 | ST | The applied value below indicates that one (large) image is contained in a Film Box. STANDARD\1,1 or CUSTOM\1 (1 is a vendor specific index applied if the Standard Image Display Format does not result in acceptable films. Purpose of this value is to use the film surface as much as possible for image printing (and avoid large margins). This should be agreed per printer vendor.) | | AUTO |
| Film Orientation | 2010,0040 | CS | LANDSCAPE or PORTRAIT | ALWAYS | USER |
| Film Size ID | 2010,0050 | CS | DICOM specifies a number of Defined Terms; more values are possible and is print configuration dependent. | ALWAYS | USER |
| Magnification Type | 2010,0060 | CS | Normally sent out, however sometimes send out empty Because some DICOM printers are not able to handle (Value NONE for) this attribute. Applied value(s): NONE | ALWAYS | AUTO |
| Trim | 2010,0140 | CS | No | ALWAYS | AUTO |
| Configuration Information | 2010,0150 | ST | Contains a vendor specific Lookup- table (LUT); should be applied by the DICOM printer if LUT data is present. | ALWAYS | AUTO |
| Max Density | 2010,0130 | US | Maximum density of the images on the film, expressed in hundredths of OD. If Max Density is higher than maximum printer density than Max Density is set to maximum printer density. | ALWAYS | AUTO |

Table 76: N-CREATE-RQ Basic Film Box Relationship Module

| Attribute Name | Tag | VR | Value | Presence of Value | Source |
|----------------------------------|-----------|----|-------------------------------|-------------------|--------|
| Referenced Film Session Sequence | 2010,0500 | SQ | Parent Film Session | ALWAYS | AUTO |
| > Referenced SOP Class UID | 0008,1150 | UI | 1.2.840.10008.5.1.1. 1 | ALWAYS | AUTO |
| > Referenced SOP Instance UID | 0008,1155 | UI | UID of Parent Film Session | ALWAYS | AUTO |

Table 77: Modules of the Basic Grayscale Image Box SOP Class

| Information Entity | Module Name | Usage |
|--------------------|-------------------------------------|--------|
| Image | SOP Common Module | NEVER |
| Printer | Image Box Pixel Presentation Module | ALWAYS |

Table 78: N-SET-RQ Image Box Pixel Presentation Module

| Attribute Name | Tag | VR | Value | Presence of Value | Source |
|---------------------------------------|------------|----|---|-------------------|--------|
| Image Position | 2020,0010 | US | 1 | ALWAYS | AUTO |
| Polarity | 2020,0020 | CS | NORMAL | ALWAYS | AUTO |
| Preformatted Grayscale Image Sequence | 2020,0110 | SQ | | ALWAYS | AUTO |
| > Samples per Pixel | 0028,0002 | US | 1 | ALWAYS | AUTO |
| > Photometric Interpretation | 0028,0004 | CS | MONOCHROME2 | ALWAYS | AUTO |
| > Rows | 0028,0010 | US | Depending on the selected printer type and film size. | ALWAYS | AUTO |
| > Columns | 0028,0011 | US | Depending on the selected printer type and film size. | ALWAYS | AUTO |
| > Bits Allocated | 0028,0100 | US | 16, 8 | ALWAYS | AUTO |
| > Bits Stored | 0028,0101 | US | 12 or 8 | ALWAYS | AUTO |
| > High Bit | 0028,0102 | US | 11 or 7 | ALWAYS | AUTO |
| > Pixel Representation | 0028,0103 | US | 0x0000 | ALWAYS | AUTO |
| > Pixel Data | 7FE0, 0010 | OW | | ALWAYS | AUTO |

The behavior of the ACP AE for status codes in an N-GET response is summarized in Table 79.

Table 79: Printer N-GET Response Status Handling Behavior

| Service Status | Error Code | Further Meaning | Behavior |
|----------------|------------|----------------------|---|
| Success | 0000 | Successful operation | The print job continues. |
| Warning | Xxx | Any warning | The print job continues and the warning is logged. |
| Error | Xxx | Any error | The association is aborted using A-ABORT and the print job is marked as failed. The failure reason is logged. |

The behavior of the ACP AE for status codes in an N-CREATE response is summarized in Table 80.

Table 80: Basic Film Session N-CREATE Response Status Handling Behavior

| Service Status | Error Code | Further Meaning | Behavior |
|----------------|------------|----------------------|--|
| Success | 0000 | Successful operation | The print job continues. |
| Warning | XXX | Any warning | The print job continues and the warning is logged. |
| Error | xxx | Any error | The association is aborted using A-ABORT. The print job will keep resubmitting the failed sheets until the error is solved or the retry timeout is exceeded. |

The behavior of the ACP AE for status codes in an N-CREATE response is summarized in Table 81.

Table 81: Basic Film Box N-CREATE Response Status Handling Behavior

| Service Status | Error Code | Further Meaning | Behavior |
|----------------|------------|----------------------|--|
| Success | 0000 | Successful operation | The print job continues. |
| Warning | XXX | Any warning | The print job continues and the warning is logged. |
| Error | xxx | Any error | The association is aborted using A-ABORT. The print job will keep resubmitting the failed sheets until the error is solved or the retry timeout is exceeded. |

The behavior of the ACP AE for status codes in an N-SET response is summarized in Table 82.

Table 82: Basic Grayscale Image Box N-SET Response Status Handling Behavior

| Service Status | Error Code | Further Meaning | Behavior |
|----------------|------------|----------------------|--|
| Success | 0000 | Successful operation | The print job continues. |
| Warning | XXX | Any warning | The print job continues and the warning is logged. |
| Error | XXX | Any error | The association is aborted using A-ABORT. The print job will keep resubmitting the failed sheets until the error is solved or the retry timeout is exceeded. |

The behavior of the ACP AE for status codes in an N-ACTION response is summarized in Table 83.

Table 83: Basic Film Box N-ACTION Response Status Handling Behavior

| Service Status | Error Code | Further Meaning | Behavior |
|----------------|------------|----------------------|--|
| Success | 0000 | Successful operation | The print job continues. |
| Warning | XXX | Any warning | The print job continues and the warning is logged. |
| Error | xxx | Any error | The association is aborted using A-ABORT. The print job will keep resubmitting the failed sheets until the error is solved or the retry timeout is exceeded. |

The behavior of the ACP AE for status codes in an N-EVENT-REPORT response is summarized in Table 84.

Table 84: Printer SOP Class - N-EVENT-REPORT Behavior

| Attribute Name | Tag | Note |
|---------------------|-----|---|
| Printer Status Info | | Conditionally sent by the Printer. This status information will be ignored. However, polling this status via the N-GET Service Element is done. |

The behavior of the ACP AE during communication failure is presented in Table 85.

Table 85: Printer Communication Failure Behavior

| Exception | Behavior |
|---------------------|--|
| Retry time-out | The print job fails. The reason is logged and reported to the user. |
| Any other exception | A retry to resubmit the failed sheets is repeated until the error is solved, the print job is cancelled or the retry time-out is exceeded. |

4.2.2.3.6. Get Printer Status

4.2.2.3.6.1. Description and Sequencing of Activities

The operator (in the service mode) can select a DICOM printer (out of choice list of configured printers) and test its status. A sequence of interactions between the ACP AE and a remote AE to check the DICOM printer status is presented in Figure 15.

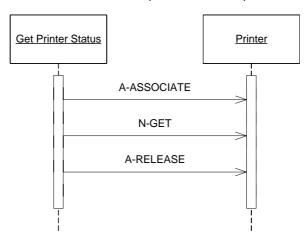


Figure 15 Sequencing of RWA Transfer Images

4.2.2.3.6.2. Proposed Presentation Contexts

Each time an association is initiated, the ACP AE proposes presentation contexts to be used on that association. The presentation contexts proposed by the ACP AE for Get Printer Status is defined in Table 86.

Table 86: Proposed Presentation Contexts for Transfer Images

| Presentation Context Table | | | | | |
|--|------------------------|-------------------|---|------|-------------------------|
| Abstract Syntax | | Transfer Syntax | | Role | Extended Negotiation |
| Name | UID Name UID List | | | | |
| Basic Grayscale Print Mgmt.Meta SOP Class | 1.2.840.10008.5.1.1.9 | ILE ELE EBE | 1.2.840.10008.1.2 1.2.840.10008.1.2.1 1.2.840.10008.1.2.2 | SCU | None |
| > Printer SOP Class | 1.2.840.10008.5.1.1.16 | ILE ELE EBE | 1.2.840.10008.1.2 1.2.840.10008.1.2.1 1.2.840.10008.1.2.2 | SCU | None |

The implementation proposes the SOP Class only ones in the abstract syntax specifying all possible transfer syntaxes for that SOP Class. Due to the fact that the SCP has to react with a chosen transfer syntax, the per SOP Class used transfer syntax is forced by the SCP.

4.2.2.3.6.3. SOP Specific Conformance for SOP Classes

The ACP AE provides standard conformance to the Basic Grayscale Print Management Meta SOP Class. The behavior of the ACP AE for status codes in an N-GET response is summarized in Table 87.

Table 87: Printer N-GET Response Status Handling Behavior

| Service Status | Error Code | Further Meaning | Behavior |
|----------------|------------|----------------------|--|
| Success | 0000 | Successful operation | Success is reported to the user and is logged. |
| Warning | XXX | Any warning | Success is reported to the user and the warning is logged. |
| Error | XXX | Any error | Failure is reported to the user. The association is aborted using A-ABORT and the failure is logged. |

The behavior of the ACP AE during communication failure is presented in Table 88.

Table 88: Printer Communication Failure Behavior

| Exception | Behavior |
|---------------------|---|
| Retry time-out | The print status job fails. The reason is logged and reported to the user. |
| Any other exception | A retry to resubmit the request for the printer status is repeated until the error is solved, the request is cancelled or the retry time-out is exceeded. |

4.2.2.3.7. Verify Application Level Communication

4.2.2.3.7.1. Description and Sequencing of Activities

For each Verify Application Level Communication request, an association towards the remote system is established and a C-ECHO request is transmitted. Once the response is received, the association is closed.

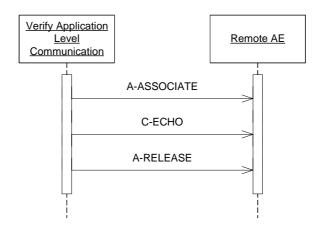


Figure 16 Sequencing of RWA Verify Application Level Communication

4.2.2.3.7.2. Proposed Presentation Contexts

Each time an association is initiated, the ACP AE proposes one presentation contexts to be used on that association. The presentation context proposed by the ACP AE for Verify Application Level Communication is defined in Table 89.

Table 89: Proposed Presentation Contexts for ACP AE Verify Application Level
Communication

| Presentation Context Table | | | | | |
|----------------------------|-------------------|-------------------|---|------|-------------|
| Abstract Syntax | | Transfer Syntax | | Dela | Extended |
| Name | UID | Name List | UID List | Role | Negotiation |
| Verification | 1.2.840.10008.1.1 | ILE ELE EBE | 1.2.840.10008.1.2 1.2.840.10008.1.2.1 1.2.840.10008.1.2.2 | SCU | None |

The implementation proposes the SOP Class only ones in the abstract syntax specifying all possible transfer syntaxes for that SOP Class. Due to the fact that the SCP has to react with a chosen transfer syntax, the per SOP Class used transfer syntax is forced by the SCP.

4.2.2.3.7.3. SOP Specific Conformance for SOP Classes

The behavior of the ACP AE for status codes in an Verification response is summarized in Table 90.

Table 90: Verification C-ECHO Response Status Handling Behavior

| Service Status | Error Code | Further Meaning | Behavior |
|----------------|-----------------------|-----------------------|--|
| Success | 0000 | Successful operation. | The success is reported to the operator. |
| * | Any other status code | * | The failure is reported to the operator. |

The behavior of the ACP AE for status codes in an Verification response is summarized in Table 91.

Table 91: Verification Communication Failure Behavior

| Exception | Behavior |
|----------------------|--|
| Timeout | The association is aborted using A-ABORT. The reason is logged and reported to the user. |
| Association aborted | The reason is logged and failure is reported to the user. |
| Association rejected | The reason is logged and failure is reported to the user. |

4.2.2.4. Association Acceptance Policy

The ACP AE accepts associations for the following purposes:

- To allow remote applications to store images on the Allura Xper (see Section 4.2.2.4.1)
- To allow remote applications to verify application level communication with the ACP AE
- To receive the Storage Commitment Notification

The ACP AE provides standard conformance to the rejection of an association. The ACP AE shall reject association requests from unknown applications, i.e. applications that offer an unknown "calling AE title". An application is known if – and only if – it is defined during configuration of the ACP AE. The ACP AE shall reject association requests from applications that do not address the ACP AE, i.e. applications that offer a wrong "called AE title". The ACP AE title is defined during configuration of the Allura Xper.

4.2.2.4.1. Import Images

4.2.2.4.1.1. Description and Sequencing of Activities

The ACP AE shall accept associations from systems that wish to store images in the Allura Xper database using the C-STORE command (see Figure 17).

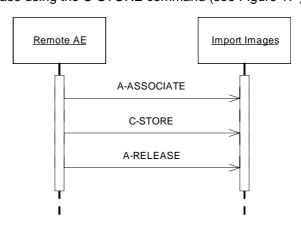


Figure 17 Sequencing of RWA Import Images

4.2.2.4.1.2. Accepted Presentation Contexts

Table 92: Acceptable Presentation Contexts for Import Images

| Presentation Context Table | | | | | |
|---|------------------------------|-------------------------------|---|------|-------------|
| Abstract Syntax | | Transfer Syntax | | Role | Extended |
| Name | UID | Name List | UID List | Kole | Negotiation |
| Secondary Capture Image Storage SOP Class | 1.2.840.10008.5.1.4.1.1.7 | ILE ELE EBE FOP Note | 1.2.840.10008.1.2 1.2.840.10008.1.2.1 1.2.840.10008.1.2.2 1.2.840.10008.1.2.4.70 | SCP | None |
| X-Ray Angiographi c Image Storage SOP Class | 1.2.840.10008.5.1.4.1.1.12.1 | ILE ELE EBE FOP Note | 1.2.840.10008.1.2 1.2.840.10008.1.2.1 1.2.840.10008.1.2.2 1.2.840.10008.1.2.4.70 | SCP | None |

Note: Lossless, Non-Hierarchical, First-Order Prediction JPEG compression.

The ACP AE accepts all contexts in the intersection of the proposed and acceptable Presentation Contexts. This means that the ACP AE accepts multiple Proposed Presentation Contexts with the same SOP Class but different Transfer Syntaxes. There is no check for duplicate contexts and are therefore accepted.

4.2.2.4.1.3. SOP Specific Conformance for SOP Classes

The ACP AE provides standard conformance to the error handling of image import. All error messages occur in a C-STORE response. It provides level 2 (full) conformance.

The behavior of the ACP AE for status codes in an C-STORE response is summarized in Table 93.

Table 93: Storage C-STORE Response Status Handling Behavior

| Service Status | Error Code | Further Meaning | Behavior |
|----------------|------------|--------------------------------------|--|
| Success | 0000 | Successful operation | The images shall be stored in the Allura Xper local database. Success shall be logged. |
| Refused | A700-A7FF | Out of Resources | The Allura Xper local database is full – recovery from this condition is left to the SCU. The ACP AE shall send a notification, and abort the association. The failure reason is logged. |
| Error | A900 | Data Set does not match SOP Class | SOP class of the image(s) does not match the negotiated abstract syntax. The ACP AE shall send a notification and abort the association. The failure reason is logged. |
| | C000 | Cannot Understand | The image(s) cannot be parsed. The ACP AE shall send a notification and abort the association. The failure reason is logged. |
| Warning | B000 | Coercion of Data Elements | The association is aborted using A-ABORT and the send job is marked as failed. The failure reason is logged. |

| Service Status | Error Code | Further Meaning | Behavior |
|----------------|------------|-----------------------------------|--|
| | B006 | Elements discarded | The association is aborted using A-ABORT and the send job is marked as failed. The failure reason is logged. |
| | B007 | Data set does not match SOP class | The association is aborted using A-ABORT and the send job is marked as failed. The failure reason is logged. |

4.2.2.4.1.4. Import limitations

The ACP AE has the following import limitations:

- Images with a non square pixel matrix (e.g. 800x700) are ignored
- Images with a pixel depth (bits stored) not equal to 8 or 10 bits are rejected.
- Images with a photometric interpretation other than monochrome (e.g RGB) are rejected.

4.2.2.4.2. Request Verification

4.2.2.4.2.1. Description and Sequencing of Activities

The ACP AE shall accept associations from systems that wish to verify application level communication to the Allura Xper (see Figure 18).

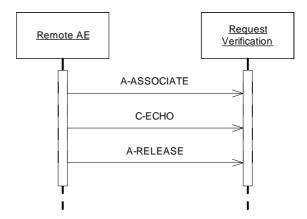


Figure 18 Sequencing of RWA Request Verification

4.2.2.4.2.2. Accepted Presentation Contexts

Table 94: Acceptable Presentation Contexts for Request Verification

| | Presentation Context Table | | | | | |
|--------------|----------------------------|-------------------|---|------|-------------|--|
| | Abstract Syntax | Transfer Syntax | | Dala | Extended | |
| Name | UID | Name List | UID List | Role | Negotiation | |
| Verification | 1.2.840.10008.1.1 | ILE ELE EBE | 1.2.840.10008.1.2 1.2.840.10008.1.2.1 1.2.840.10008.1.2.2 | SCP | None | |

4.2.2.4.2.3. SOP Specific Conformance for SOP Classes

The ACP AE provides standard conformance to the DICOM Verification Service Class.

The behavior of the ACP AE for status codes in an Verification response is summarized in Table 95.

Table 95: Verification C-ECHO Response Status Handling Behavior

| Service Status | Error Code | Further Meaning | Behavior |
|----------------|------------|-----------------|----------|
| N.A. | N.A. | N.A. | N.A. |

The behavior of the ACP AE for status codes in an Verification response is summarized in Table 96.

Table 96: Verification Communication Failure Behavior

| Exception | Behavior |
|----------------------|--|
| Timeout | The association is aborted using A-ABORT. The reason is logged and reported to the user. |
| Association aborted | The reason is logged and failure is reported to the user. |
| Association rejected | The reason is logged and failure is reported to the user. |

4.3. Network Interfaces

4.3.1. Physical Network Interface

The Allura Xper provides DICOM V3.0 TCP/IP Network Communication. The TCP/IP stack is inherited from the .Net Framework/Windows XP operating system.

The Allura Xper supports a single network interface: Ethernet ISO.8802-3. Standard AUI, optional twisted pair 10/100-BaseT.

4.3.2. Additional Protocols

4.3.2.1. Basic TLS Secure Transport Connection Profile

The Allura Xper conforms to the Basic TLS Secure Transport Connection Profile (for details see Section 7.2.1: DICOM Basic TLS Secure Transport Connection Profile).

4.3.2.2. Basic Time Synchronization Profile

The Allura Xper conforms to the Basic Time Synchronization Profile as an NTP Client implementing the Maintain Time transaction.

4.3.2.3. Basic Application Level Confidentiality Profile

See Section 7.2.3.

4.4. Configuration

The Allura Xper RIS AE and ACP AE are configured by means of a Service Application. This Service Application is password protected and intended to be used by Philips Customer Support Service Engineers only. Configuration is stored in a configuration repository.

4.4.1. AE Title/Presentation Address Mapping

4.4.1.1. Local AE Titles

All local applications use the AE Titles and TCP/IP Ports configured via the Service Application. Default AE Titles are provided. The local AE title mapping and configuration are presented in Table 97.

Table 97: AE Title Configuration Table

| Application Entity | Default AE Title | Default TCP/IP Port |
|--------------------|------------------|---------------------|
| RIS AE | AE_ALLURA_RIS | N.A. |
| ACP AE | AE_ALLURA_ACP | 5101 |

4.4.1.2. Remote AE Title/Presentation Address Mapping

All relevant remote applications that should be able to setup a DICOM association towards Allura Xper and that should be able to accept a DICOM association from Allura Xper must be configured during the Allura Xper configuration time.

4.4.2. Parameters

The parameters that apply to each Application Entity are specified in separate sections specific to each AE (see Table 98).

Table 98: Configuration Parameters table

| Parameter | Configurable | Default Value |
|--|---------------|-----------------------|
| RIS AE (Local Syste | m) | |
| AE title | Yes | AE_ALLURA_RIS |
| Port number | Yes | - |
| IP host name/address | Yes | - |
| Association time out (Time-out waiting for acceptance or rejection Response to an Association Open Request) | Yes | 15 seconds |
| ARTIM time out | Yes | 30 seconds |
| Message time out (Time-out waiting for acceptance of a TCP/IP message over the network) | Yes | 15 seconds |
| Network reply time out (time out waiting for any data (dimse level) exchange over the network) | No | 3600 seconds |
| Maximum PDU size (receiving) | Yes | 16384 |
| Maximum PDU size (sending) | No | 16384 |
| RIS AE (Basic Worklist Mar | nagement) | |
| AE title | Yes | BWLM_SCP_AE |
| Port number | Yes | 104 |
| IP host name/address | Yes | BWLM-SCP-HN |
| Time span backwards/forwards (the time span before/after the current time and date for which scheduling information is needed) | Yes | 2880 minutes (48h) |
| Is a Secure Node | Yes | No |
| Encryption On/Off | Yes | Off |
| Name of Private key-Certificate pair | Yes | BWLM-SCP-CN |
| RIS AE (Modality Performed Pr | ocedure Step) | |
| AE title | Yes | MPPS_SCP_AE |
| Port number | Yes | 104 |
| IP host name/address | Yes | MPPS-SCP-HN |
| Expiration time (the time after which the message will expire) | Yes | 10080 minutes (1 week |

| Parameter | Configurable | Default Value |
|---|--------------|--|
| Retry time | Yes | 60 minutes (1h) |
| Is a Secure Node | Yes | No |
| Encryption On/Off | Yes | Off |
| Name of Private key-Certificate pair | Yes | MPPS-SCP-CN |
| Delay MPPS for local examinations | Yes | Yes |
| ACP AE (Local Syste | em) | |
| AE title | Yes | AE_localnode |
| Port number | Yes | 5101 |
| IP host name/address | Yes | Localnode |
| ARTIM time out | Yes | 60 seconds |
| Message time out (Time-out waiting for acceptance of a TCP/IP message over the network) | No | 60 seconds |
| Maximum PDU size (receiving) | Yes | 16384 |
| Maximum PDU size (sending) | No | 16384 |
| Maximum number of incoming associations | Yes | 0 |
| Is a Secure Node | Yes | No |
| Encryption On/Off | Yes | Off |
| Name of Private key-Certificate pair | Yes | - |
| ACP AE (Remote Networ | | _ |
| AE title | Yes | Depends on the type of a configured network node |
| Port number | Yes | 9999 |
| IP host name/address | Yes | Depends on the type of a configured network |
| Human Readable Name | Yes | Depends on the type of a configured network |
| ARTIM time out | Yes | 60 seconds |
| Message time out (Time-out waiting for acceptance of a TCP/IP message over the network) | Yes | 3600 seconds for export or import network nodes 300 seconds for storage commitment or query/retrieve nodes |
| Supported transfer syntaxes and preferred order as SCU and SCP | Yes | Depends on the type of a configured network |
| Supported SOP classes as SCU and SCP | Yes | Depends on the type of a configured network |
| Archive/Storage commitment settings | Yes | No |
| Automatic conversion settings (e.g., pure, extended DICOM) | Yes | FULL |
| Is a Secure Node | Yes | No |
| Encryption On/Off | Yes | Off |
| Name of Private key-Certificate pair | Yes | - |
| ACP AE (Remote DICOM | | |
| AE title | Yes | Depends on the configured printer |
| Port number | Yes | 9999 |
| IP host name/address | Yes | Depends on the configured printer |
| Human Readable Name | Yes | Depends on the configured printer |
| ARTIM time out | Yes | 60 |
| Message time out (Time-out waiting for acceptance of a TCP/IP message over the network) | Yes | 3600 seconds |
| Print medium type | | Depends on the configured printer |
| Is a Secure Node | Yes | No |
| Encryption On/Off | Yes | Off |

| Parameter | Configurable | Default Value |
|--|--------------|---------------|
| Gray level transformation | Yes | STANDARD |
| Automatic conversion settings (e.g., pure, extended DICOM) | Yes | FULL |

5. MEDIA INTERCHANGE

The Allura Xper does not support Media Storage.

6. SUPPORT OF CHARACTER SETS

Besides the DICOM default character repertoire, ISO 646 Latin Alphabet (ISO_IR 6), the following character sets are supported:

- ISO 8859 Western Europe Supplementary Set 1 (ISO_IR 100)
- JIS X 0201 Japanese Katakana and Romaji (ISO_IR 13 and ISO_IR 14) (only for the patient name)
- JIS X 0208 Japanese Kanji and Hiragana (ISO_IR 87) (only for the patient name)
- JIS X 0212 Japanese Kanji supplementary set (ISO_IR 159) (only for the patient name)

The strings in Allura Xper are represented in UNICODE.

When an unsupported character set is received, the image data shall be rejected.

7. SECURITY

7.1. Association Level Security

The Allura Xper shall reject association requests from unknown applications, i.e. applications that offer an unknown "calling AE title". An application is known if – and only if – it is defined during configuration of the Allura Xper. The Allura Xper shall reject association requests from applications that do not address its ACP AE, i.e. applications that offer a wrong "called AE title". The ACP AE title is defined during configuration of the Allura Xper.

7.2. Application Level Security

The Allura Xper allows the use of either a conventional (non-secure) DICOM communication or a secure DICOM communication based on the Transport Layer Security (TLS) protocol [TLS]. If configured, the Allura Xper supports security measures for:

- secure authentication of a node
- integrity and confidentiality of transmitted data
- replay protection
- generation of audit trail records
- access control and user authentication.

7.2.1. DICOM Basic TLS Secure Transport Connection Profile

Secure communication is a "mode of operation" of the Allura Xper supported by the implementation of the DICOM Basic TLS Secure Transport Connection Profile. This functionality will be used by the nodes that can authenticate each other before they exchange DICOM information. For secure communication the TLS protocol v1.0 is used which provides message authentication, integrity, confidentiality, and replay protection. Confidentiality is optional and can be controlled by the encryption settings.

The Allura Xper may communicate using the following Cipher Suites:

- TLS RSA WITH NULL SHA (Node authentication without encryption)
- TLS RSA WITH 3DES SHA (Node authentication with encryption)

The Allura Xper supports X.509 certificates. The following TLS Certification checks will be done (TLS Handshake). The machine (either server or client) that will send its certificate will:

- Choose the certificate according to Common Name (CN) value in the Subjectfield. This name is case-sensitive. All present certificates should have unique CN names.
- The server verifies
 - that the client certificate is a X.509 certificate which is not tampered with
 - that the client certificate is in the list of trusted certificates
 - that the client certificate is not expired (present time is between "Valid From" and "Valid To" fields of the X.509 certificate)
 - that the client certificate has the correct purpose (at least the Client Authentication purpose)

- The client verifies
 - that the server certificate is a X.509 certificate which is not tampered with
 - that the server certificate is in the list of trusted certificates
 - that the server certificate is not expired (present time is between "Valid From" and "Valid To" fields of the X.509 certificate)
 - that the server certificate has the correct purpose (at least Server Authentication purpose)

No verification is done on:

- revocation of certificates
- limiting the connection to a limited set of IP-addresses.

Node authentication with or without encryption is only possible when both nodes have:

- an access to their own private keys
- an access to a copy of the certificate of the other node containing its public key

The Allura Xper can only read certificates from the certificate stores of the HKEY_LOCAL_MACHINE registry key. It is the responsibility of the Hospital to setup and maintain the certificate stores. This includes the removal of revoked certificates and certificate updates prior to their expiration. Since neither X.500 directories, Lightweight Directory Access Protocol (LDAP) nor Certificate Revocation Lists (CRLs) are supported, the whole certificate chain needs to be replaced after a security breach.

Figure 19 presents the message flow of TLS handshake supported by the Allura Xper.

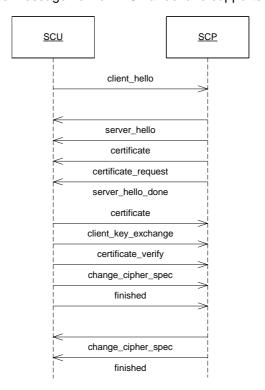


Figure 19 Message flow of TLS handshake

7.2.2. Generation of Audit Records

The Allura Xper can create audit messages according to the IHE Basic Security Integration Profile [IHE] to audit activities, to detect non-compliant behavior in the enterprise, and to facilitate detection of improper creation, access, modification and deletion of Protected Health Information (PHI). These messages may contain information that identifies the patient. The following messages will be created and sent to a central Audit Record Repository according to the Syslog protocol [SYSLOG]:

- ActorConfig (when security or networking configuration of the Allura Xper is modified via the field service functionality)
- ActorStartStop (when the Allura Xper starts or shuts down)
- Export (when an examination is saved to a file for field service purposes or printed on a film/paper)
- BeginStoringInstances (when an examination is transferred from the Allura Xper to a remote network node)
- DICOMInstancesDeleted (when an examination is deleted and it is not scheduled, prepared, or imported)
- DICOMInstancesUsed (when an examination is selected for acquisition)
- UserAuthenticated (when the user logs in or logs out)
- SecurityAlert (when an authentication of a secure node during TLS negotiation [TLS] fails, e.g. Due to an invalid certificate)

If the central Audit Record Repository is not available, the audit trail record will be stored by the Allura Xper in a local buffer. Once the central Audit Record Repository is available again, the content of that buffer will be transferred to the central Audit Record Repository. The time that is part of the audit message will be the local time of the Allura Xper. This time will be synchronized with a Time Server. The Time Server and central Audit Record Repository are elements of the Hospital infrastructure.

7.2.3. Basic Application Level Confidentiality Profile

The Allura Xper conforms to the Basic Application Level Confidentiality Profile as a deidentifier without encryption. This functionality is targeted toward creating a special purpose, de-identified version of an already-existing Data Set. The de-identified SOP Instances are useful, for example, in creating teaching or research files, where the identity of the patient should be protected.

The Allura Xper does not create instances of the Encrypted Attributes Data Set, therefore, reconstruction of the original Data Set will not be possible.

Table 99 presents all attributes that can be deidentified by the The Allura Xper. Each Attribute to be protected has its value replaced by a different "replacement value" which does not allow identification of the patient. Integrity of dummy values for references (such as SOP Instance UID, etc.) if multiple SOP instances are protected is ensured within the scope of one job.

The Allura Xper does not ensure that identifying information that is burned in to the image pixel data is "blackened" (removed).

Table 99: Deidentified attributes

| Attribute Name | Tag | Replacement value |
|----------------------------|-----------|-------------------|
| SOP Instance UID | 0008,0018 | New UID Note 1 |
| Accession Number | 0008,0050 | Empty value |
| Institution Name | 0008,0080 | Empty value |
| Referring Physician's Name | 0008,0090 | Empty value |

| Attribute Name | Tag | Replacement value |
|------------------------------|-----------|--|
| Station Name | 0008,1010 | Empty value |
| Series Description | 0008,103E | Empty value |
| Performing Physicians' Name | 0008,1050 | Empty value |
| Operators' Name | 0008,1070 | Empty value |
| Referenced SOP Instance UID | 0008,1155 | New UID ^{Note 1} |
| Patient's Name | 0010,0010 | Value provided by the user |
| Patient ID | 0010,0020 | New ID unique within the Hospital Note 2 |
| Patient's Birth Date | 0010,0030 | Empty value |
| Patient's Sex | 0010,0040 | Empty value |
| Other Patient Ids | 0010,1000 | Empty value |
| Patient's Size | 0010,1020 | Empty value |
| Patient's Weight | 0010,1030 | Empty value |
| Ethnic Group | 0010,2160 | Empty value |
| Additional Patient's History | 0010,21B0 | Empty value |
| Patient Comments | 0010,4000 | Empty value |
| Device Serial Number | 0018,1000 | Empty value |
| Protocol Name | 0018,1030 | Empty value |
| Study Instance UID | 0020,000D | New UID Note 1 |
| Series Instance UID | 0020,000E | New UID Note 1 |
| Study ID | 0020,0010 | Empty value |
| Request Attributes Sequence | 0040,0275 | Empty value |

Note 1: New values of SOP Instance UID consist of the constant prefix 1.3.46.670589.28. which is followed by the number derived from (1) Media Access Control (MAC) address of the Ethernet adapter configured on the Allura Xper and (2) the current date and time when the de-identification takes place.

Note 2: The new value of Patient ID is created as a concatenation of the system identification and the current date and time when the de-identification takes place.

8. ANNEXES

8.1. IOD Contents

The details of the applied modules are given in the tables below. The situation that an attribute is present conditionally/optionally or that an attribute may contain a zero length value is indicated too. Conditions and Defined/Enumerated Values of DICOM 3.0 are applicable but are not shown in the tables. The specified attributes are present and filled except for what is specified in the notes.

Several attribute values in the MPPS or Images are either received via Basic Worklist Management (BWLM) or entered by the user locally. The user locally cannot change attributes values, which are received via BWLM, as long as a RIS/CIS connection is established

8.1.1. Created SOP Instances

The following tables use a number of abbreviations. The abbreviations used in the "Presence of ..." column are:

VNAP Value Not Always Present (attribute sent zero length if no value is present)

ANAP Attribute Not Always Present

ALWAYS Always PresentNEVER Never Present

EMPTY Attribute is sent without a value

The abbreviations used in the "Source" column:

MWL the attribute value source Modality Worklist
 USER the attribute value source is from User input
 AUTO the attribute value is generated automatically

MPPS the attribute value is the same as that used for Modality

Performed Procedure Step

CONFIG the attribute value source is a configurable parameter

8.1.1.1. Secondary Capture Image Storage SOP Class - C-STORE-RQ

Table 100: Modules of the Secondary Capture Image Storage SOP Class

| Information Entity | Module Name | Reference | Presence of Module |
|--------------------|-------------------|-----------|--------------------|
| Patient | Patient | Table 101 | ALWAYS |
| Study | General Study | Table 102 | ALWAYS |
| | Patient Study | Table 103 | ALWAYS |
| Series | General Series | Table 104 | ALWAYS |
| Equipment | General Equipment | Table 105 | ALWAYS |
| | SC Equipment | Table 106 | ALWAYS |
| Image | General Image | Table 107 | ALWAYS |
| | Image Pixel | Table 108 | ALWAYS |
| | SC Image | - | NEVER |
| | Overlay Plane | - | NEVER |
| | Modality LUT | - | NEVER |
| | VOI LUT | Table 109 | ALWAYS |
| | SOP common | Table 110 | ALWAYS |

Table 101: Patient Module

| Attribute Name | Tag | VR | Value | Presence of Value | Source |
|------------------------------|-----------|----|-----------------------|-------------------|----------|
| Referenced Patient Sequence | 0008,1120 | SQ | | ANAP | MWL |
| >Referenced SOP Class UID | 0008,1150 | UI | | ANAP | MWL |
| >Referenced SOP Instance UID | 0008,1155 | UI | | ANAP | MWL |
| Patient's Name | 0010,0010 | PN | | ALWAYS | MWL/USER |
| Patient ID | 0010,0020 | LO | | ALWAYS | MWL/USER |
| Patient's Birth Date | 0010,0030 | DA | <yyyymmdd></yyyymmdd> | VNAP | MWL/USER |
| Patient's Sex | 0010,0040 | CS | | VNAP | MWL/USER |
| Other Patient Ids | 0010,1000 | LO | | ANAP | MWL |
| Ethnic Group | 0010,2160 | SH | | ANAP | MWL/USER |
| Patient Comments | 0010,4000 | LT | | ANAP | MWL/USER |

Table 102: General Study Module

| Attribute Name | Tag | VR | Value | Presence of Value | Source |
|------------------------------|-----------|----|---|-------------------|-------------------|
| Study Date | 0008,0020 | DA | <yyyymmdd></yyyymmdd> | ALWAYS | AUTO |
| Study Time | 0008,0030 | TM | <hhmmss></hhmmss> | ALWAYS | AUTO |
| Accession Number | 0008,0050 | SH | | ALWAYS | MWL/USER /AUTO |
| Referring Physician's Name | 0008,0090 | PN | | VNAP | MWL |
| Referenced Study Sequence | 0008,1110 | SQ | | ANAP | MWL |
| >Referenced SOP Class UID | 0008,1150 | UI | | ANAP | MWL |
| >Referenced SOP Instance UID | 0008,1155 | UI | | ANAP | MWL |
| Study Instance UID | 0020,000D | UI | | ALWAYS | AUTO |
| Study ID | 0020,0010 | SH | In case the Study ID is empty the accession number will be assigned. In case Study ID and Accession Number are the same, the Study ID will be left empty. | VNAP | MWL/USER /AUTO |
| Study Description | 0008,1030 | LO | Based on configuration Study Description is: - not exported - based on schedule procedure step description (WLM) - based on requested procedure step description (WLM) - local generated performed procedure description | VNAP | MWL/AUTO |

Table 103: Patient Study Module

| Attribute Name | Tag | VR | Value | Presence of Value | Source |
|------------------|-----------|----|---|-------------------|----------|
| Patient's Size | 0010,1020 | DS | In meters. When received from the Department System Scheduler, the value can still be modified. | ANAP | MWL/USER |
| Patient's Weight | 0010.1030 | DS | In kilograms, When | ANAP | MWI/USER |

| Attribute Name | Tag | VR | Value | Presence of Value | Source |
|----------------------------|-----------|----|--|-------------------|--------|
| | | | received from the Department System Scheduler, the value can still be modified. | | |
| Additional Patient History | 0010,21B0 | LT | | ANAP | MWL |

Table 104: General Series Module

| Attribute Name | Tag | VR | Value | Presence | Source |
|---|-----------|----|--|----------|------------------------|
| | | | | of Value | |
| Series Date | 0008,0021 | DA | <yyyymmdd></yyyymmdd> | ALWAYS | AUTO |
| Series Time | 0008,0031 | TM | <hhmmss></hhmmss> | ALWAYS | AUTO |
| Modality | 0008,0060 | CS | OT | ALWAYS | AUTO |
| Series Description | 0008,103E | LO | | ALWAYS | AUTO |
| Performing Physician's Name | 0008,1050 | PN | | ANAP | MWL/USER |
| Operator's Name | 0008,1070 | PN | | ANAP | MWL/USER |
| Referenced Performed Procedure Step Sequence | 0008,1111 | SQ | Identifies the MPPS SOP Instance to which this image is related | ANAP | AUTO/ MPPS |
| >Referenced SOP Class UID | 0008,1150 | UI | MPPS SOP Class UID | ANAP | MWL |
| >Referenced SOP Instance UID | 0008,1155 | UI | MPPS SOP Instance UID | ANAP | MWL |
| Protocol Name | 0018,1030 | LO | | ALWAYS | AUTO |
| Series Instance UID | 0020,000E | UI | | ALWAYS | AUTO |
| Series Number | 0020,0011 | IS | | ALWAYS | AUTO |
| Laterality | 0020,0060 | CS | | EMPTY | AUTO |
| Performed Procedure Step Start Date | 0040,0244 | DA | <yyyymmdd> Same as MPPS</yyyymmdd> | ALWAYS | AUTO/ MPPS |
| Performed Procedure Step Start Time | 0040,0245 | TM | <hhmmss> Same as MPPS</hhmmss> | ALWAYS | AUTO/ MPPS |
| Performed Procedure Step ID | 0040,0253 | SH | Same as MPPS | ALWAYS | AUTO/ USER/ MPPS |
| Performed Procedure Step Description | 0040,0254 | LO | Same as MPPS | ANAP | MWL/ MPPS |
| Request Attributes Sequence | 0040,0275 | SQ | | ALWAYS | MWL |
| >Scheduled Procedure Step ID | 0040,0009 | SH | | ALWAYS | MWL |
| >Scheduled Procedure Step Description | 0040,0007 | LO | | ALWAYS | MWL |
| >Requested Procedure ID | 0040,1001 | SH | | ALWAYS | MWL |
| >Scheduled Protocol Code Sequence | 0040,0008 | SQ | | ANAP | MWL |
| >>Code Value | 0008,0100 | SH | | ANAP | MWL |
| >>Coding Scheme Designator | 0008,0102 | SH | | ANAP | MWL |
| >>Code Meaning | 0008,0104 | LO | | ANAP | MWL |

Table 105: General Equipment Module

| Attribute Name | Tag | VR | Value | Presence of Value | Source |
|---------------------------|-----------|----|----------------------------|-------------------|--------|
| Manufacturer | 0008,0070 | LO | Philips Medical Systems | ALWAYS | AUTO |
| Institution Name | 0800,8000 | LO | | ALWAYS | CONFIG |
| Station Name | 0008,1010 | SH | | ALWAYS | CONFIG |
| Manufacturer's Model Name | 0008,1090 | LO | AlluraXper | ALWAYS | AUTO |
| Device Serial Number | 0018,1000 | LO | | ALWAYS | AUTO |

| Attribute Name | Tag | VR | Value | Presence of Value | Source |
|---------------------|-----------|----|-------|-------------------|--------|
| Software Version(s) | 0018,1020 | LO | | ALWAYS | AUTO |

Table 106: SC Image Equipment Module

| Attribute Name | Tag | VR | Value | Presence of Value | Source |
|-----------------|-----------|----|-------|-------------------|--------|
| Conversion Type | 0008,0064 | CS | WSD | ALWAYS | AUTO |

Table 107: General Image Module

| Attribute Name | Tag | VR | Value | Presence of Value | Source |
|-------------------------|-----------|----|---|-------------------|--------|
| Content Date | 0008,0023 | DA | <yyyymmdd></yyyymmdd> | ALWAYS | AUTO |
| Content Time | 0008,0033 | TM | <hhmmss></hhmmss> | ALWAYS | AUTO |
| Instance Number | 0020,0013 | IS | | ALWAYS | AUTO |
| Patient Orientation | 0020,0020 | CS | | VNAP | AUTO |
| Lossy Image Compression | 0028,2110 | CS | 00 | ALWAYS | AUTO |
| Image Type | 8000,8000 | CS | Value 1: DERIVED Value 2: PRIMARY | ALWAYS | AUTO |
| Derivation Description | 0008,2111 | ST | "SUBTRACTION" Sent if subtraction has been processed into the exported image. | ANAP | AUTO |

Table 108: Image Pixel Module

| Attribute Name | Tag | VR | Value | Presence of Value | Source |
|----------------------------|-----------|----|--|-------------------|--------|
| Samples per Pixel | 0028,0002 | US | 1 | ALWAYS | AUTO |
| Photometric Interpretation | 0028,0004 | CS | MONOCHROME2 Upon import, only images with a photometric interpretation MONOCHROME1 or MONOCHROME2 are accepted. | ALWAYS | AUTO |
| Rows | 0028,0010 | US | The pixel matrix is always square. Upon import, only images with a square pixel matrix are accepted. | ALWAYS | AUTO |
| Columns | 0028,0011 | US | The pixel matrix is always square. Upon import, only images with a square pixel matrix are accepted. | ALWAYS | AUTO |
| Bits Allocated | 0028,0100 | US | 16 | ALWAYS | AUTO |
| Bits Stored | 0028,0101 | US | 10 Upon import, only images with bits stored equal to 8 or 10 bits are accepted. | ALWAYS | AUTO |

| Attribute Name | Tag | VR | Value | Presence | Source |
|----------------------|-----------|----|-------|----------|--------|
| | | | | of Value | |
| High Bit | 0028,0102 | US | | ALWAYS | AUTO |
| Pixel Representation | 0028,0103 | US | 0000H | ALWAYS | AUTO |
| Pixel Data | 7FE0,0010 | OW | | ALWAYS | AUTO |

Table 109: VOI Lut Module

| Attribute Name | Tag | VR | Value | Presence of Value | Source |
|--------------------|-----------|----|--|-------------------|--------|
| Window Center | 0028,1050 | DS | Not sent if image is inverted. | ANAP | AUTO |
| Window Width | 0028,1051 | DS | Not sent if image is inverted. | ANAP | AUTO |
| VOI LUT Sequence | 0028,3010 | | Sent if image is inverted. | ANAP | AUTO |
| >LUT Descriptor | 0028,3002 | SS | Sent if image is inverted. [value 1]=1024 [value 2]=0 [value 3]=10 | ANAP | AUTO |
| >Modality LUT Type | 0028,3004 | LO | US Sent if image is inverted. | ANAP | AUTO |
| >LUT Data | 0028,3006 | OW | Sent if image is inverted. | ANAP | AUTO |

Table 110: SOP Common Module

| Attribute Name | Tag | VR | Value | Presence of Value | Source |
|------------------------|-----------|----|---|-------------------|--------|
| Specific Character Set | 0008,0005 | CS | ISO_IR 100, ISO_IR 13, ISO_IR 14, ISO_IR 87 or ISO_IR 159 | ALWAYS | AUTO |
| SOP Class UID | 0008,0016 | UI | 1.2.840.10008.5.1.4. 1.1.7 | ALWAYS | AUTO |
| SOP Instance UID | 0008,0018 | UI | Generated by device | ALWAYS | AUTO |

8.1.1.2. X-Ray Angiographic Image Storage SOP Class – C-STORE RQ

Table 111: Modules of the X-Ray Angiographic Image Storage SOP Class

| Information Entity | Module Name | Reference | Presence of Module |
|--------------------|-------------------|-----------|--------------------|
| Patient | Patient | Table 112 | ALWAYS |
| Study | General Study | Table 113 | ALWAYS |
| | Patient Study | Table 114 | ALWAYS |
| Series | General Series | Table 115 | ALWAYS |
| Equipment | General Equipment | Table 116 | ALWAYS |
| Image | General Image | Table 117 | ALWAYS |
| | Image Pixel | Table 118 | ALWAYS |
| | Contrast/bolus | Table 119 | ALWAYS |
| | Cine | Table 120 | ALWAYS |
| | Multi-Frame | Table 121 | ALWAYS |

| Information Entity | Module Name | Reference | Presence of Module |
|--------------------|---------------------|-----------|--|
| | Frame Pointers | - | NEVER |
| | Mask | - | NEVER |
| | Display Shutter | Table 122 | ALWAYS |
| | Device | - | NEVER |
| | Therapy | - | NEVER |
| | X-Ray Image | Table 123 | ALWAYS |
| | X-Ray Acquisition | Table 124 | ALWAYS |
| | X-Ray Collimator | - | NEVER |
| | XA Positioner | Table 125 | ALWAYS |
| | X-Ray Table | Table 126 | ALWAYS |
| | Overlay Plane | - | NEVER |
| | Multi-frame Overlay | - | NEVER |
| | Curve | Table 127 | Only if physiological signals are acquired together with the X-Ray images. |
| | Modality LUT | Table 128 | Only if raw pixel data is sent |
| | VOI LUT | Table 129 | ALWAYS |
| | SOP common | Table 130 | ALWAYS |

Table 112: Patient Module

| Attribute Name | Tag | VR | Value | Presence of Value | Source |
|------------------------------|-----------|----|-----------------------|-------------------|----------|
| Referenced Patient Sequence | 0008,1120 | SQ | | ANAP | MWL |
| >Referenced SOP Class UID | 0008,1150 | UI | | ANAP | MWL |
| >Referenced SOP Instance UID | 0008,1155 | UI | | ANAP | MWL |
| Patient's Name | 0010,0010 | PN | | ALWAYS | MWL/USER |
| Patient ID | 0010,0020 | LO | | ALWAYS | MWL/USER |
| Patient's Birth Date | 0010,0030 | DA | <yyyymmdd></yyyymmdd> | VNAP | MWL/USER |
| Patient's Sex | 0010,0040 | CS | | VNAP | MWL/USER |
| Other Patient Ids | 0010,1000 | LO | | ANAP | MWL |
| Ethnic Group | 0010,2160 | SH | | ANAP | MWL/USER |
| Patient Comments | 0010,4000 | LT | | ANAP | MWL/USER |

Table 113: General Study Module

| Attribute Name | Tag | VR | Value | Presence of Value | Source |
|------------------------------|-----------|----|--------------------------------|-------------------|-------------------|
| Study Date | 0008,0020 | DA | <yyyymmdd></yyyymmdd> | ALWAYS | AUTO |
| Study Time | 0008,0030 | TM | <hhmmss></hhmmss> | ALWAYS | AUTO |
| Accession Number | 0008,0050 | SH | | ALWAYS | MWL/USER /AUTO |
| Referring Physician's Name | 0008,0090 | PN | Patient's referring physician. | VNAP | MWL |
| Referenced Study Sequence | 0008,1110 | SQ | | ANAP | MWL |
| >Referenced SOP Class UID | 0008,1150 | UI | | ANAP | MWL |
| >Referenced SOP Instance UID | 0008,1155 | UI | | ANAP | MWL |
| Study Instance UID | 0020,000D | UI | | ALWAYS | AUTO |

| Attribute Name | Tag | VR | Value | Presence of Value | Source |
|-------------------|-----------|----|---|-------------------|-------------------|
| Study ID | 0020,0010 | SH | In case the Study ID is empty the accession number will be assigned. In case Study ID and Accession Number are the same, the Study ID will be left empty. | VNAP | MWL/USER /AUTO |
| Study Description | 0008,1030 | LO | Based on configuration Study Description is: - not exported - based on schedule procedure step description (WLM) - based on requested procedure step description (WLM) - internal generated performed procedure description. | VNAP | MWL/AUTO |

Table 114: Patient Study Module

| Attribute Name | Tag | VR | Value | Presence of Value | Source |
|----------------------------|-----------|----|--|-------------------|----------|
| Patient's Size | 0010,1020 | DS | In meters. When received from the Department System Scheduler, the value can still be modified. | ANAP | MWL/USER |
| Patient's Weight | 0010,1030 | DS | In kilograms. When received from the Department System Scheduler, the value can still be modified. | ANAP | MWL/USER |
| Additional Patient History | 0010,21B0 | LT | | ANAP | MWL |

Table 115: General Series Module

| Attribute Name | Tag | VR | Value | Presence | Source |
|---|-----------|----|--|----------|---------------|
| | | | | of Value | |
| Series Date | 0008,0021 | DA | <yyyymmdd></yyyymmdd> | ALWAYS | AUTO |
| Series Time | 0008,0031 | TM | <hhmmss></hhmmss> | ALWAYS | AUTO |
| Modality | 0008,0060 | CS | XA | ALWAYS | AUTO |
| Series Description | 0008,103E | LO | | ALWAYS | AUTO |
| Performing Physician's Name | 0008,1050 | PN | | ANAP | MWL/USER |
| Operator's Name | 0008,1070 | PN | | ANAP | MWL/USER |
| Referenced Performed Procedure Step Sequence | 0008,1111 | SQ | Identifies the MPPS SOP Instance to which this image is related | ANAP | AUTO/ MPPS |
| >Referenced SOP Class UID | 0008,1150 | UI | MPPS SOP Class UID | ANAP | MWL |
| >Referenced SOP Instance UID | 0008,1155 | UI | MPPS SOP Instance UID | ANAP | MWL |
| Protocol Name | 0018,1030 | LO | | ALWAYS | AUTO |
| Series Instance UID | 0020,000E | UI | | ALWAYS | AUTO |
| Series Number | 0020,0011 | IS | | ALWAYS | AUTO |
| Laterality | 0020,0060 | CS | | EMPTY | AUTO |
| Performed Procedure Step Start Date | 0040,0244 | DA | <yyyymmdd></yyyymmdd> | ALWAYS | AUTO/ |

| Attribute Name | Tag | VR | Value | Presence of Value | Source |
|---------------------------------------|-----------|----|------------------------------------|-------------------|------------------------|
| | | | Same as MPPS | | MPPS |
| Performed Procedure Step Start Time | 0040,0245 | TM | <hhmmss> Same as MPPS</hhmmss> | ALWAYS | AUTO/ MPPS |
| Performed Procedure Step ID | 0040,0253 | SH | Same as MPPS | ALWAYS | AUTO/ USER/ MPPS |
| Performed Procedure Step Description | 0040,0254 | LO | Same as MPPS | ANAP | MWL/ MPPS |
| Request Attributes Sequence | 0040,0275 | SQ | | ALWAYS | MWL |
| >Scheduled Procedure Step ID | 0040,0009 | SH | | ALWAYS | MWL |
| >Scheduled Procedure Step Description | 0040,0007 | LO | | ALWAYS | MWL |
| >Requested Procedure ID | 0040,1001 | SH | | ALWAYS | MWL |
| >Scheduled Protocol Code Sequence | 0040,0008 | SQ | | ANAP | MWL |
| >>Code Value | 0008,0100 | SH | | ANAP | MWL |
| >>Coding Scheme Designator | 0008,0102 | SH | | ANAP | MWL |
| >>Code Meaning | 0008,0104 | LO | | ANAP | MWL |

Table 116: General Equipment Module

| Attribute Name | Tag | VR | Value | Presence of Value | Source |
|---------------------------|-----------|----|----------------------------|-------------------|--------|
| Manufacturer | 0008,0070 | LO | Philips Medical Systems | ALWAYS | AUTO |
| Institution Name | 0800,8000 | LO | | ALWAYS | CONFIG |
| Station Name | 0008,1010 | SH | | ALWAYS | CONFIG |
| Manufacturer's Model Name | 0008,1090 | LO | AlluraXper | ALWAYS | AUTO |
| Device Serial Number | 0018,1000 | LO | | ALWAYS | AUTO |
| Software Version(s) | 0018,1020 | LO | | ALWAYS | AUTO |

Table 117: General Image Module

| Attribute Name | Tag | VR | Value | Presence of Value | Source |
|-------------------------|-----------|----|--|-------------------|--------|
| Content Date | 0008,0023 | DA | <yyyymmdd></yyyymmdd> | ALWAYS | AUTO |
| Content Time | 0008,0033 | TM | <hhmmss></hhmmss> | ALWAYS | AUTO |
| Instance Number | 0020,0013 | IS | | ALWAYS | AUTO |
| Patient Orientation | 0020,0020 | CS | | VNAP | AUTO |
| Lossy Image Compression | 0028,2110 | CS | 00 | ALWAYS | AUTO |
| Image Type | 0008,0008 | CS | Applied value(s): Value 1: ORIGINAL DERIVED(if subtraction has been processed into the image) Value 2: PRIMARY Value 3: SINGLE PLANE (if the image is a single plane acquisition) BIPLANE A (if the image is the first plane of a Bi-plane acquisition) BIPLANE B (if the image is the second plane of a | ALWAYS | AUTO |

| Attribute Name | Tag | VR | Value | Presence of Value | Source |
|------------------------|-----------|----|--|-------------------|--------|
| | | | Bi-plane acquisition) Value 4: SINGLE A (if the image is derived from plane A of a biplane image and sent as a SINGLE PLANE image) SINGLE B (if the image is derived from plane B of a biplane image and sent as a SINGLE PLANE image) | | |
| Derivation Description | 0008,2111 | ST | "SUBTRACTION" Sent if subtraction has been processed into the exported image "FRAME_SELECTI ON" Sent if the exported image consists of a subset of original frames. The terms are concatenated using the semi-colomn (;) as a seperator. No seperator allowed at the first position. | ANAP | AUTO |

Table 118: Image Pixel Module

| Attribute Name | Tag | VR | Value | Presence of Value | Source |
|----------------------------|-----------|----|--|-------------------|--------|
| Samples per Pixel | 0028,0002 | US | 1 | ALWAYS | AUTO |
| Photometric Interpretation | 0028,0004 | CS | MONOCHROME2 Upon import, only images with a photometric interpretation MONOCHROME1 or MONOCHROME2 are accepted. | ALWAYS | AUTO |
| Rows | 0028,0010 | US | 2048, 1024 or 512 The pixel matrix is always square. Upon import, only images with a square pixel matrix are accepted. | ALWAYS | AUTO |
| Columns | 0028,0011 | US | 2048, 1024 or 512 The pixel matrix is always square. Upon import, only images with a square pixel matrix are accepted. | ALWAYS | AUTO |

| Attribute Name | Tag | VR | Value | Presence of Value | Source |
|----------------------|-----------|----|---|-------------------|--------|
| Bits Allocated | 0028,0100 | US | 16 or 8 ² | ALWAYS | AUTO |
| Bits Stored | 0028,0101 | US | 10 or 8 Upon import, only images with bits stored equal to 8 or 10 bits are accepted. | ALWAYS | AUTO |
| High Bit | 0028,0102 | US | | ALWAYS | AUTO |
| Pixel Representation | 0028,0103 | US | 0000H | ALWAYS | AUTO |
| Pixel Data | 7FE0,0010 | OW | | ALWAYS | AUTO |

Table 119: Contrast/bolus Module

| Attribute Name | Tag | VR | Value | Presence of Value | Source |
|----------------------|-----------|----|-------|-------------------|--------|
| Contrast/Bolus Agent | 0018,0010 | LO | | ALWAYS | AUTO |

Table 120: Cine Module

| Attribute Name | Tag | VR | Value | Presence of Value | Source |
|--------------------------------|-----------|----|-------|-------------------|--------|
| Recommended Display Frame Rate | 0008,2144 | IS | | ALWAYS | AUTO |
| Cine Rate | 0018,0040 | IS | | ALWAYS | AUTO |
| Frame Time | 0018,1063 | DS | | ALWAYS | AUTO |
| Frame Time Vector | 0018,1065 | DS | | ALWAYS | AUTO |
| Frame Delay | 0018,1066 | DS | | ALWAYS | AUTO |

Table 121: Multi-Frame Module

| Attribute Name | Tag | VR | Value | Presence of Value | Source |
|-------------------------|-----------|----|-----------------------------|-------------------|--------|
| Number of Frames | 0028,0008 | IS | | ANAP | AUTO |
| Frame Increment Pointer | 0028,0009 | AT | 0x00181065 or 0x00181063 | ALWAYS | AUTO |

Table 122: Display Shutter Module

| Attribute Name | Tag | VR | Value | Presence of Value | Source |
|-------------------------------|-----------|----|-------------|-------------------|--------|
| Shutter Shape | 0018,1600 | CS | RECTANGULAR | ALWAYS | AUTO |
| Shutter Left Vertical Edge | 0018,1602 | IS | | ALWAYS | AUTO |
| Shutter Right Vertical Edge | 0018,1604 | IS | | ALWAYS | AUTO |
| Shutter Upper Horizontal Edge | 0018,1606 | IS | | ALWAYS | AUTO |
| Shutter Lower Horizontal Edge | 0018,1608 | IS | | ALWAYS | AUTO |

_

 $^{^{2}}$ In case Bits Stored is 8, Bits Allocated is also 8. In case Bits Stored is 10, Bits Allocated is 16.

Table 123: X-ray Image Module

| Attribute Name | Tag | VR | Value | Presence of Value | Source |
|--|------------------------|----------|---|-------------------|--------|
| Image Type | 0008,0008 | CS | Value 2: PRIMARY Value 3: SINGLE PLANE (if the image is a single plane acquisition) BIPLANE A (if the image is the first plane of a Bi-plane acquisition) BIPLANE B (if the image is the second plane of a Bi-plane acquisition) Value 4: SINGLE A (if the image is derived from plane A of a biplane image and sent as a SINGLE PLANE image) SINGLE B (if the image is derived from plane B of a biplane image and sent as a SINGLE PLANE image) | ALWAYS | AUTO |
| Samples per Pixel Photometric Interpretation | 0028,0002 0028,0004 | US CS | MONOCHROME2 Upon import, only images with a | ALWAYS ALWAYS | |
| | | | photometric interpretation MONOCHROME1 or MONOCHROME2 are accepted. | | |
| Bits Allocated | 0028,0100 | US | 16 or 8 | ALWAYS | AUTO |
| Bits Stored | 0028,0101 | US | 10 or 8 Upon import, only images with bits stored equal to 8 or 10 bits are accepted. | ALWAYS | AUTO |
| High Bit | 0028,0102 | US | | ALWAYS | AUTO |
| Pixel Representation | 0028,0103 | US | 0000H | ALWAYS | AUTO |
| Pixel Intensity Relationship | 0028,1040 | CS | LIN | ALWAYS | AUTO |
| Reference Image Sequence | 0008,1140 | SQ | Only used to relate each plane of a Biplane acquisition if Image Type (0008,0008) Value 3 is BIPLANE A or BIPLANE B. | ANAP | AUTO |
| > Reference SOP Class UID | 0008,1150 | UI | | ANAP | AUTO |
| > Reference SOP Instance UID | 0008,1155 | UI | | ANAP | AUTO |

Table 124: X-ray Acquisition Module

| Attribute Name | Tag | VR | Value | Presence of Value | Source |
|-----------------------------|-----------|----|---|-------------------|--------|
| KVP | 0018,0060 | DS | | ALWAYS | AUTO |
| Exposure Time | 0018,1150 | IS | Only sent if Exposure (0018,1152) is not sent. | ANAP | AUTO |
| X-Ray Tube Current | 0018,1151 | IS | Only sent if Exposure (0018,1152) is not sent. | ANAP | AUTO |
| Exposure | 0018,1152 | IS | Only sent if Exposure Time (0018,1150) and X- Ray Tube Current (0018,1151) are not sent. | ANAP | AUTO |
| Radiation Setting | 0018,1155 | CS | | ALWAYS | AUTO |
| Imager Pixel Spacing | 0018,1164 | DS | | ALWAYS | AUTO |
| Distance Source to Entrance | 0040,0306 | DS | | ALWAYS | AUTO |

Table 125: XA Positioner Module

| Attribute Name | Tag | VR | Value | Presence of Value | Source |
|--------------------------------------|-----------|----|--|-------------------|--------|
| Distance Source to Detector | 0018,1110 | DS | | ALWAYS | AUTO |
| Distance Source to Patient | 0018,1111 | DS | | ALWAYS | AUTO |
| Positioner Motion | 0018,1500 | CS | STATIC or DYNAMIC | ALWAYS | AUTO |
| Positioner Primary Angle | 0018,1510 | DS | | ALWAYS | AUTO |
| Positioner Secondary Angle | 0018,1511 | DS | | ALWAYS | AUTO |
| Positioner Primary Angle Increment | 0018,1520 | DS | An array that contains the Positioner Primary Angle Increments between the n-th frame and the previous frame for a Multi-frame image. Only sent if Positioner Motion is DYNAMIC. | ANAP | AUTO |
| Positioner Secondary Angle Increment | 0018,1521 | DS | An array that contains the Positioner Secondary Angle Increments between the n-th frame and the previous frame for a Multi-frame image. Only sent if Positioner Motion is DYNAMIC. | ANAP | AUTO |

Table 126: X-Ray Table Module

| Attribute Name | Tag | VR | Value | Presence of Value | Source |
|----------------|-----------|----|-----------|-------------------|--------|
| Table Motion | 0018,1134 | CS | STATIC or | ALWAYS | AUTO |

| Attribute Name | Tag | VR | Value | Presence of Value | Source | | | | | | |
|-----------------------------------|--------------|----|--|-------------------|-----------|-------------|-----------|----|--|--------|------|
| | | | DYNAMIC | | | | | | | | |
| Table Vertical Increment | 0018,1135 | DS | Incremental change (per frame) in vertical position relatively to the first frame of Multi-Frame image in mm | ALWAYS | VNAP | | | | | | |
| Table Longitudinal increment | 0018,1137 | DS | Incremental change (per frame) in longitudinal position relatively to the first frame of Multi-Frame image in mm | ALWAYS | VNAP | | | | | | |
| Table Lateral increment | 0018,1136 | DS | Incremental change (per frame) in lateral position relatively to the first frame of Multi-Frame image in mm | ALWAYS | VNAP | | | | | | |
| Table Angle | 0018,1138 | DS | Angle of table plane in degrees relative to horizontal plane (gravity plane). Positive values indicate that the head of the table is upwards. | ALWAYS | AUTO | | | | | | |
| Private enhanced Table Sequence | 2003,1004 | SQ | | ALWAYS | AUTO | | | | | | |
| > Table Top Vertical Position | 300A,0128 | DS | Table Top Vertical position with respect to arbitrary chosen reference by the equipment in mm. | | | | | | | | |
| | | | Describes the incremental translations of the table top between frames of the same Multi-frame image. Note: Table motion downwards is positive. | | | | | | | | |
| > Table Top Longitudinal Position | 300A,0129 DS | | 300A,0129 E | 300A,0129 | 300A,0129 | 300A,0129 E | 300A,0129 | DS | Table Top Longitudinal position with respect to arbitrary chosen reference by the equipment in mm. | ALWAYS | AUTO |
| | | | Describes the incremental translations of the table top between frames of the same Multi-frame image. Note: Table motion towards LOA is positive assuming that the patient is positioned supine and its head is in normal position. | | | | | | | | |
| > Table Top Lateral Position | 300A,012A | DS | Table Top Lateral position with respect to arbitrary chosen reference by the equipment in mm. | ALWAYS | AUTO | | | | | | |
| | | | Describes the incremental translations of the table top between frames of the same Multi-frame image. | | | | | | | | |
| | | | Note: Table motion towards CRA is positive assuming that the patient is positioned supine and its head is in normal position. | | | | | | | | |
| > Table Horizontal Rotation Angle | 0018, 9469 | DS | Rotation of the table in the horizontal plane (clockwise when looking from above the table | ALWAYS | AUTO | | | | | | |
| | | | Describes the incremental | | | | | | | | |

| Attribute Name | Tag | VR | Value | Presence of Value | Source |
|---------------------------|------------|----|---|-------------------|--------|
| | | | translations of the table top between frames of the same Multi-frame image. | | |
| > Table Head Tilt Angle | 0018, 9470 | DS | Angle of the head-feet axis of the table in degrees relative to the horizontal plane. Positive values indicate that the head of the table is upwards Describes the incremental translations of the table top between frames of the same Multi-frame image. | ALWAYS | AUTO |
| > Table Cradle Tilt Angle | 0018, 9470 | DS | Angle of the head-feet axis of the table in degrees relative to the horizontal plane. Positive values indicate that the head of the table is upwards Describes the incremental translations of the table top between frames of the same Multi-frame image. | ALWAYS | AUTO |

Table 127: Curve Module³

| Attribute Name | Tag | VR | Value | Presence of Value | Source |
|---------------------------|-----------|----|---|-------------------|--------|
| Curve Dimensions | 50xx,0005 | US | 2 | ANAP | AUTO |
| Number of Points | 50xx,0010 | US | | ANAP | AUTO |
| Type of Data | 50xx,0020 | CS | | ANAP | AUTO |
| Axis Units | 50xx,0030 | SH | For X: DPPS ⁴ For Y: NONE | ANAP | AUTO |
| Data Value Representation | 50xx,0103 | US | 0000H | ANAP | AUTO |
| Minimum Coordinate Value | 50xx,0104 | US | | ANAP | AUTO |
| Maximum Coordinate Value | 50xx,0105 | US | | ANAP | AUTO |
| Curve Data Descriptor | 50xx,0110 | US | For X: 0000H For Y: 0001H | ANAP | AUTO |
| Coordinate Start Value | 50xx,0112 | US | | ANAP | AUTO |
| Coordinate Step Value | 50xx,0114 | US | Number of data points stored for 1 second | ANAP | AUTO |
| Curve Data | 50xx,3000 | OW | | ANAP | AUTO |

Table 128: Modality LUT Module

| Attribute Name | Tag | VR | Value | Presence of Value | Source |
|-----------------------|-----------|----|---------------------------------|-------------------|--------|
| Modality LUT Sequence | 0028,3000 | SQ | | ANAP | AUTO |
| >LUT Descriptor | 0028,3002 | SS | If 8 bits stored: [value 1]=256 | ANAP | AUTO |

 $^{^{3}}$ For each (repeating) group 50xx, xx is determined based on the order of the (internal) image channels corresponding to the curves.

⁴ DPPS means Data Points Per Second

| Attribute Name | Tag | VR | Value | Presence of Value | Source |
|--------------------|-----------|----|---|-------------------|--------|
| | | | [value 2]=0 [value 3]=8 If 10 bits stored: [value 1]=1024 [value 2]=0 [value 3]=10 | | |
| >Modality LUT Type | 0028,3004 | LO | US | ANAP | AUTO |
| >LUT Data | 0028,3006 | OW | | ANAP | AUTO |

Table 129: VOI Lut Module

| Attribute Name | Tag | VR | Value | Presence of Value | Source |
|--------------------|-----------|----|--|-------------------|--------|
| Window Center | 0028,1050 | DS | Not sent if image is inverted. | ANAP | AUTO |
| Window Width | 0028,1051 | DS | Not sent if image is inverted. | ANAP | AUTO |
| VOI LUT Sequence | 0028,3010 | | Sent if image is inverted. | ANAP | AUTO |
| >LUT Descriptor | 0028,3002 | SS | Sent if image is inverted. [value 1]=1024 [value 2]=0 [value 3]=10 | ANAP | AUTO |
| >Modality LUT Type | 0028,3004 | LO | US Sent if image is inverted. | ANAP | AUTO |
| >LUT Data | 0028,3006 | OW | Sent if image is inverted. | ANAP | AUTO |

Table 130: SOP Common Module

| Attribute Name | Tag | VR | Value | Presence of Value | Source |
|------------------------|-----------|----|---|-------------------|--------|
| Specific Character Set | 0008,0005 | CS | ISO_IR 100, ISO_IR 13, ISO_IR 14, ISO_IR 87 or ISO_IR 159 | ALWAYS | AUTO |
| SOP Class UID | 0008,0016 | UI | 1.2.840.10008.5.1.4. 1.1.12.1 | ALWAYS | AUTO |
| SOP Instance UID | 0008,0018 | UI | Generated by device | ALWAYS | AUTO |

8.1.2. Usage of Attributes from Received IOD's

No SOP class specific fields are required.

8.1.3. Attribute Mapping

Table 131: Attribute mapping between Modality Worklist, Image IOD and MPPS IOD

| Modality Worklist | Image IOD | MPPS IOD |
|----------------------|----------------------|----------------------|
| Patient Name | Patient Name | Patient Name |
| Patient ID | Patient ID | Patient ID |
| Other Patient Ids | | |
| Patient's Birth Date | Patient's Birth Date | Patient's Birth Date |

| Modality Worklist | Image IOD | MPPS IOD |
|--|--|--|
| Patient's Birth Time | | |
| Patient's Sex | Patient's Sex | Patient's Sex |
| Patient's Size | | |
| Patient's Weight | Patient's Weight | |
| Ethnic Group | Ethnic Group | |
| Patient Comments | Patient Comments | |
| Referring Physician's Name | Referring Physician's Name | |
| | | Scheduled Step Attributes Sequence |
| Study Instance UID | Study Instance UID | >Study Instance UID |
| Referenced Study Sequence | Referenced Study Sequence | >Referenced Study Sequence |
| Accession Number | Accession Number | >Accession Number |
| | | |
| | Request Attributes Sequence | |
| Requested Procedure ID | >Requested Procedure ID | >Requested Procedure ID |
| Requested Procedure Description | | >Requested Procedure Description |
| Scheduled Procedure Step Sequence | | |
| >Scheduled Procedure Step ID | >Scheduled Procedure Step ID | >Scheduled Procedure Step ID |
| >Scheduled Action Item Code Sequence | | >Scheduled Action Item Code Sequence |
| >Scheduled Procedure Step Description | >Scheduled Procedure Step Description | >Scheduled Procedure Step Description |
| Scheduled Protocol Code Sequence | >Scheduled Protocol Code Sequence | |
| | | Performed Protocol Code Sequence |
| | Study ID | Study ID |
| | Performed Procedure Step ID | Performed Procedure Step ID |
| | Performed Procedure Step Start Date | Performed Procedure Step Start Date |
| | Performed Procedure Step Start Time | Performed Procedure Step Start Time |
| | Performed Procedure Step Description | Performed Procedure Step Description |
| | | Performed Series Sequence |
| >Scheduled Performing Physician's Name | Performing Physician's Name | >Performing Physician's Name |
| | Series Instance UID | >Series Instance UID |
| Requested Procedure Code Sequence | | Procedure Code Sequence |
| | Protocol Name | Protocol Name |

8.1.4. Coerced/Modified fields

Allura Xper re-exports earlier imported images with a new Series Instance UID and Image SOP Instance UID.

8.2. Data Dictionary of Private Attributes

N.A.

8.3. Coded Terminology and Templates

N.A.

8.4. Grayscale Image consistency

The monitors and printers attached to the product can be calibrated by using the Service Application.

8.5. Standard Extended/Specialized/Private SOPs

N.A.

8.6. Private Transfer Syntaxes

N.A.